1



Nominating Committee Meeting
Executive Committee Meeting
Finance Committee Meeting
Board of Directors Meeting

April 11, 2023



AGENDA Coalition Nominating Committee Meeting April 11, 2023 8:30 a.m.

Call to Order Anna Weaver Approval of Minutes (Action Item) Ms. Weaver August 9, 2022 Officer Nomination Ms. Weaver Secretary (Action Item) (Term: 5-1-2023 through 4-30-2025) Kim Patrick Nominations from the Floor Member Nomination Ms. Weaver • Private For-Profit Child Care Provider (Action Item) (Term: 4-2023 through 3-31-2027) Nominations from the Floor Public Discussion Ms. Weaver > Adjourn Ms. Weaver



Nominating Committee Meeting Minutes August 9, 2022 8:30 AM

<u>Attendees</u>: Nominating Committee Members Present: Jenea Highfill, Rhone Lowe, Patti McKnight, Rae Wertz Staff Present: Megan Saye, Cindy Schundelmier, Melissa Stuckey

_ead	Topic	Discussion
Vice-Chairperson Jenea Highfill	Call to Order	In the absence of Chair Anna Weaver, Vice-Chair Jenea Highfill called the meeting to order at 8:32 a.m. A quorum was established.
Jenea Highfill	Approval of Minutes	Ms. Highfill presented the minutes from the March 22, 2022, Nominating Committee meeting.
		It was noted by Mrs. Highfill that the date on the agenda for the Nominating Committee minutes was incorrect; however, the minutes included in the packet were correct.
		Rhonda Lowe made a motion to approve the minutes of the March 22, 2022, Nominating Committee Meeting, seconded by Rae Wertz. The motion carried unanimously.
Jenea Highfill	Officer Nominations	The Board's previous Treasurer Starley Cherry has changed jobs and is no longer able to serve on the Board. Ms. Stuckey explained that an email notice went out to all members to announcing the vacancy and seeking a nominee. John Walker expressed willingness to serve as Treasurer. Ms. Highfill presented the nomination of John Walker to serve as Treasurer for the term of August 2022 – July 31, 2024. There were no nominations from the floor.
		Patti McKnight moved to approve the nomination of John Walker for treasurer as presented, seconded by Rae Wertz. The motion carried unanimously.
Jenea Highfill	Public Discussion/Announcements	There was none.
Jenea Highfill	Adjourn	Jenea Highfill adjourned the meeting at 8:36 a.m.



AGENDA Coalition Executive Committee Meeting April 11, 2023 9:00 a.m.

Call to Order
 Approval of Minutes (Action Item)
 February 14, 2023
 CEO's Report (Information Item)
 Public Discussion/Announcements
 Adjourn
 Anna Weaver
 Ms. Weaver
 Ms. Weaver



Early Learning Coalition of Santa Rosa County Executive Committee Meeting Minutes February 14, 2023 9:00 AM

<u>Attendees</u>: Executive Committee Members Present: Rachel Connell, Jenea Highfill, John Walker, Anna Weaver; Board Members Present: Tarae Donaldson; Staff Present: Ron Geri, Megan Saye, Cindy Schundelmier, Melissa Stuckey

at 9:05 a.m. A
, Executive
ember 13, ell. The
er of on. The offer screening
rell Ethridge e is a retiree nduct Pe-K
or an ed that Fiscal d to fill that
appointment ing. Ms. the Coalition nich goals, palition focus
eiving a e receiving a
ng with DEL
the staff Idren's Week
ei nį tl



AGENDA Coalition Finance Committee Meeting April 11, 2023 9:30 a.m.

Call to Order
John Walker

Approval of Minutes (Action Item)
Mr. Walker

• February 14, 2023

Financials (Action Item)
Mr. Walker

• January 2023 Cindy Schundelmier

• February 2023

Proposed Parent Fee Scale for FY 23-24 (Action Item)
Mr. Geri

Public Discussion
Mr. Walker

Adjourn Mr. Walker



Early Learning Coalition of Santa Rosa County Finance Committee Meeting Minutes February 14, 2023 9:30 AM

<u>Attendees:</u> Finance Committee Members Present: Rachel Connell, John Walker, Anna Weaver; Board Members Present: Jenea Highfill, Tarae Donaldson; Staff Present: Ron Geri, Megan Saye, Cindy Schundelmier, Melissa Stuckey

Lead	Topic	Discussion
Treasurer John Walker	Call to Order	John Walker called the Finance Committee meeting to order at 9:31 a.m. A quorum was established.
John Walker	Approval of Minutes	Mr. Walker presented the minutes of the December 13, 2022, Finance Committee Meeting.
		Anna Weaver made a motion to approve the minutes of the December 13, 2022 Finance Committee Meeting, seconded by Rachel Connell. The motion carried unanimously.
CFO Cindy Schundelmier	Monthly Financials	Cindy Schundelmier presented the financials for November and December 2022.
		Anna Weaver made a motion to approve the financials for
		November December 2022 as presented, seconded by Rachel
		Connell. The motion carried unanimously.
Cindy Schundelmier	Division of Early Learning Fiscal Review Update	Cindy Schundelmier gave an update on the Division of Early Learning fiscal review. She stated that this review is very comprehensive and includes areas of preventive/corrective
		action, financial management, internal controls, environment, cash management, cost allocation, travel, purchasing, and
		contracting. Ms. Schundelmier stated that the review concluded with no findings in any area and the Board would receive copies of final report when received from DEL.
John Walker	Public	There was none.
	Discussion/Announcements	
John Walker	Adjourn	John Walker adjourned the meeting at 9:42 a.m.

Early Learning Coalition of Santa Rosa County Balance Sheet

As of January 31, 2023

	Jan 31, 23
ASSETS Current Assets	
Checking/Savings	
11000 · Regions 11010 · Petty Cash	1,421,347.53 23.50
Total Checking/Savings	1,421,371.03
Accounts Receivable 11400 · Grants Receivable	1,795,903.19
Total Accounts Receivable	1,795,903.19
Other Current Assets 13000 · Prepaid Expenses	430,778.86
Total Other Current Assets	430,778.86
Total Current Assets	3,648,053.08
Fixed Assets	
15000 · Furniture and Equipment 17100 · Accum Depr - Furn and Equip	34,891.50 -34,891.50
,	
Total Fixed Assets	0.00
Other Assets 18700 · Security Deposits Asset	6,905.70
Total Other Assets	6,905.70
TOTAL ASSETS	3,654,958.78
LIABILITIES & EQUITY Liabilities Current Liabilities Accounts Payable 20100 · Accounts Payable	657,163.02
•	
Total Accounts Payable	657,163.02
Other Current Liabilities 20200 · Grant Advances	2,373,285.00
24100 · Accrued Leave and Payroll 25800 · Unearned or Deferred Revenue	65,122.13 416,862.99
Total Other Current Liabilities	2,855,270.12
Total Current Liabilities	3,512,433.14
Total Liabilities	3,512,433.14
Equity 32000 · Unrestricted Net Assets Net Income	145,010.11 -2,484.47
Total Equity	142,525.64
TOTAL LIABILITIES & EQUITY	3,654,958.78

3:55 PM 9 03/07/23 Accrual Basis

Early Learning Coalition of Santa Rosa County Profit & Loss Budget vs. Actual - Month FY 2022-2023

January 2023

	Jan 23	Budget	\$ Over Budget	% of Budget
Income				
43400 · DOE/FLOEL Grants	2,868,167.43	1,584,593.32	1,283,574.11	181.0%
43429 · Local Match	3,900.00	3,900.00	0.00	100.0%
43430 · Other Grants	0.00	694.50	-694.50	0.0%
43450 · Interest Income-Restricted	24.37	22.00	2.37	110.8%
44400 · TAP Program	0.00	2,071.67	-2,071,67	0.0%
44475 · UFLCL-ELF	330.00	169,17	160.83	195.1%
44500 · Public Contributions	0.00	0.00	0.00	0.0%
46800 · In-Kind Match Revenue	0.00	6,166.67	-6,166.67	0.0%
Total Income	2,872,421.80	1,597,617.33	1,274,804.47	179.8%
Gross Profit	2,872,421.80	1,597,617.33	1,274,804.47	179.8%
Expense				
60000 ⋅ Salary & Wages	69,726.72	52,006.58	17,720.14	134.1%
60050 · Fringe Benefits	18,922.26	15,404.16	3,518.10	122.8%
60130 - Communication Cost	3,583.28	1,807.00	1,776.28	198.3%
60135 · Postage & Freight	36.84	46.17	-9.33	79.8%
60145 · Contract Services	2,763,987.84	1,382,461.33	1,381,526.51	199.9%
60195 ⋅ Equipment - Rental/Lease	367.22	359.25	7.97	102.2%
60200 ⋅ Equipment and Other Capital	0.00	2,071.25	-2,071.25	0.0%
60210 · Bank Charges	48.00	79.75	-31.75	60.2%
60220 · Insurance	492.33	552.24	-59.91	89.2%
60240 · Maintenance and Repair	435.00	315.00	120.00	138.1%
60250 · Materials and Supplies	2,668.00	116,440.41	-113,772.41	2.3%
60270 · Membership & Subscriptions	15.14	259.58	-244.44	5.8%
60300 · Professional Services	2,444.74	3,390.93	-946.19	72.1%
60310 · Publication and Printing Cost	163.81	105.67	58.14	155.0%
60330 ⋅ Rental Cost	8,840.92	8,974.84	-133.92	98.5%
60350 · Training and Education Cost	0.00	1,322.42	-1,322.42	0.0%
60370 · Travel Cost	243.70	3,665.50	-3,421.80	6.6%
60400 · Office Supplies & Furniture <1k	1,124.46	1,023.92	100.54	109.8%
60500 · Information Technology	311.65	857.50	-545.85	36.3%
60600 · Employee Related Expenses	100.00	301.33	-201.33	33.2%
60900 · Miscellaneous Expenses	119.92	5.83	114.09	2,056.9%
67800 · In-Kind Match Expense	0.00	6,166.67	-6,166.67	0.0%
Total Expense	2,873,631.83	1,597,617.33	1,276,014.50	179.9%
Net Income	-1,210.03	0.00	-1,210.03	100.0%

3:57 PM 10 03/07/23 Accrual Basis

Early Learning Coalition of Santa Rosa County Profit & Loss Budget vs. Actual - YTD FY 2022-2023

July 2022 through January 2023

	Jul '22 - Jan 23	Budget	\$ Over Budget	% of Budget
Income				
43400 - DOE/FLOEL Grants	8,608,115.81	11,092,153.40	-2,484,037.59	77.6%
43429 · Local Match	27,300.17	27,300.00	0.17	100.0%
43430 · Other Grants	8,334.00	4,861.50	3,472.50	171.4%
43450 · Interest Income-Restricted	89.70	154.00	-64.30	58.2%
44400 · TAP Program	0.00	14,501.65	-14,501.65	0.0%
44475 · UFLCL-ELF	330.00	1,184.15	-854.15	27.9%
44500 · Public Contributions	223.34	0.00	223.34	100.0%
46400 · Other Types of Income	0.00	0.00	0.00	0.0%
46800 · In-Kind Match Revenue	41,446.27	43,166.69	-1,720.42	96.0%
Total Income	8,685,839.29	11,183,321.39	-2,497,482.10	77.7%
Gross Profit	8,685,839.29	11,183,321.39	-2,497,482.10	77.7%
Expense				
60000 - Salary & Wages	358,385.76	364,046.06	-5,660.30	98.4%
60050 · Fringe Benefits	89,812.25	107,829.16	-18,016.91	83.3%
60100 · Advertising & Public Relations	0.00	0.00	0.00	0.0%
60130 · Communication Cost	13,332.46	12,649.00	683.46	105.4%
60135 · Postage & Freight	270.07	323.15	-53.08	83.6%
60145 - Contract Services	8,032,319.42	9,677,229.35	-1,644,909.93	83.0%
60160 · Depreciation and Use Allowance	0.00	0.00	0.00	0.0%
60195 · Equipment - Rental/Lease	2,540.94	2,514.75	26.19	101.0%
60200 · Equipment and Other Capital	0.00	14,498.75	-14,498.75	0.0%
60210 · Bank Charges	414.52	558.25	-143.73	74.3%
60220 · Insurance	3,117.86	3,865.72	-747.86	80.7%
60240 - Maintenance and Repair	6,958.07	2,205.00	4,753.07	315.6%
60250 · Materials and Supplies	34,516.38	815,082.95	-780,566.57	4.2%
60270 · Membership & Subscriptions	2,852.98	1,817.10	1,035.88	157.0%
60300 · Professional Services	24,363.71	23,736.43	627.28	102.6%
60310 · Publication and Printing Cost	335.02	739.69	-404.67	45.3%
60330 · Rental Cost	57,399.82	62,823.84	-5,424.02	91.4%
60350 · Training and Education Cost	2.609.67	9,256,90	-6,647.23	28.2%
60370 · Travel Cost	4,806.25	25,658.54	-20,852.29	18.7%
60400 · Office Supplies & Furniture <1k	7,712,58	7,167.40	545.18	107.6%
60500 · Information Technology	3,050.23	6,002.50	-2,952.27	50.8%
60600 · Employee Related Expenses	1,081.49	2,109.31	-1,027.82	51.3%
60900 · Miscellaneous Expenses	998.01	40.85	957.16	2,443.1%
67800 · In-Kind Match Expense	41,446.27	43,166.69	-1,720.42	96.0%
Total Expense	8,688,323.76	11,183,321.39	-2,494,997.63	77.7%
Net Income	-2,484.47	0.00	-2,484.47	100.0%

Early Learning Coalition of Santa Rosa County Reconciliation Summary 11000 · Regions, Period Ending 01/31/2023



	Jan 31, 23	
Beginning Balance Cleared Transactions		3,261,574.08
Checks and Payments - 120 items Deposits and Credits - 9 items	-2,787,961.86 958,820.57	
Total Cleared Transactions	-1,829,141.29	
Cleared Balance		1,432,432.79
Uncleared Transactions Checks and Payments - 13 items	-11,085.26	
Total Uncleared Transactions	-11,085.26	
Register Balance as of 01/31/2023		1,421,347.53
Ending Balance		1,421,347.53

Early Learning Coalition of Santa Rosa County Reconciliation Detail

11000 · Regions, Period Ending 01/31/2023

Type	Date	Num	Name	Cir	Amount	Balance
Beginning Balance				·— <u>-</u>		3,261,574.08
Cleared Trans	sactions d Payments - 120) itame				
Bill Pmt -Check	07/11/2022	12015	Schundelmier, Cindy	х	-44.44	44.44
Bill Pmt -Check	11/28/2022	12193	Schundelmier, Cindy	x	-21.91	-44.44 -66.35
Bill Pmt -Check	11/28/2022	12184	Frame, Darla	Х	-3.82	-70.17
Bill Pmt -Check	12/09/2022	12205	Schundelmier, Cindy	X	-21.91	-92.08
Bill Pmt -Check Bill Pmt -Check	12/16/2022 12/28/2022	12214 12224	Navarre Montessori	X	-8,236.80	-8,328.88
Bill Pmt -Check	12/28/2022	12225	Owens Real Investm Paul G & Susan J R	X X	-5,221.30	-13,550,18
Bill Pmt -Check	12/28/2022	12226	Principal Financial G	â	-1,767.52 -1,152.25	-15,317.70 -16,469.95
Bill Pmt -Check	12/28/2022	12216	DMS Telecommunic	x	-525.86	-16,995.81
Bill Pmt -Check	12/28/2022	12222	Office Pride	Х	-227.00	-17,222.81
Bill Pmt -Check	12/28/2022	12223	Owen, Michelle	Х	-187.03	-17,409.84
Bill Pmt -Check Bill Pmt -Check	12/28/2022	12218	FPL Northwest FL	X	-142.84	-17,552.68
Bill Pmt -Check	12/28/2022 12/28/2022	12221 12220	Office Depot LegalShield	X X	-93.03	-17,645.71
Bill Pmt -Check	12/28/2022	12215	AFLAC	x	-78.70 -68.10	-17,724.41 -17,792.51
Bill Pmt -Check	12/28/2022	12217	Florida Pest Control	x	-45.00	-17,792.51
Bill Pmt -Check	01/10/2023	12235	Regions Bank	Χ	-3,247.70	-21,085.21
Bill Pmt -Check	01/10/2023	12230	Moss, Krusick & Ass	Χ	-750.00	-21,835.21
Bill Pmt -Check	01/10/2023	12229	Kelley Handyman S	Х	-390.00	-22,225.21
Bill Pmt -Check Bill Pmt -Check	01/10/2023 01/10/2023	12236 12232	RJ Young Company Office Pride	X X	-367.22	-22,592.43
Bill Pmt -Check	01/10/2023	12239	Verizon Wireless	â	-227.00 -221.94	-22,819.43
Bill Pmt -Check	01/10/2023	12237	Rotary Club of Milton	x	-212.00	-23,041.37 -23,253.37
Bill Pmt -Check	01/10/2023	12228	FPL Northwest FL	Х	-171.96	-23,425.33
Bill Pmt -Check	01/10/2023	12233	Peacher, Mary Chan	Χ	-68.39	-23,493.72
Bill Pmt -Check	01/10/2023	12227	Coastal Integrators	X	-60,00	-23,553.72
Bill Pmt -Check Bill Pmt -Check	01/10/2023 01/10/2023	12238 12234	Sewell-Otto, Linda Redwire	X	-41.54	-23,595.26
Bill Pmt -Check	01/10/2023	12234	Office Depot	X X	-39.27 -32.00	-23,634.53
Check	01/11/2023	1112301	Employee Solutions	X	-29,577.45	-23,666.53 -53,243.98
Check	01/11/2023	1112302	Empower Annuity In	X	-1,306.60	-54,550.58
Bill Pmt -Check	01/12/2023	12240	Eubank Family Child	Х	-4,400.00	-58,950.58
Bill Pmt -Check	01/13/2023	1132301	A Touch of Love Chi	X	-27,272.30	-86,222.88
Bill Pmt -Check Bill Pmt -Check	01/13/2023 01/13/2023	1132303 1132302	Young Achievers Pr Little Warriors Presc	X X	-13,458.69	-99,681.57
Bill Pmt -Check	01/20/2023	1202320	Kids Discovery 6	â	-8,182.46 -51,151.68	-107,864.03 -159,015.71
Bill Pmt -Check	01/20/2023	1202312	Deliverance Tabern	X	-36,194.21	-195,209.92
Bill Pmt -Check	01/20/2023	1202332	Santa Rosa Commu	X	-34,778.45	-229,988.37
Bill Pmt -Check	01/20/2023	1202302	Beginning Our Futur	X	-25,416.68	-255,405.05
Bill Pmt -Check Bill Pmt -Check	01/20/2023 01/20/2023	1202331	Royal Cub Academy	X	-20,091.10	-275,496.15
Bill Pmt -Check	01/20/2023	1202335 1202327	Young Achievers Pr Paradise Child Deve	X X	-16,297.20	-291,793.35
Bill Pmt -Check	01/20/2023	1202309	Childcare Network O	â	-12,563.10 -12,237.30	-304,356.45 -316,593.75
Bill Pmt -Check	01/20/2023	1202305	Capstone Academy	x	-11,286.47	-327,880.22
Bill Pmt -Check	01/20/2023	1202303	Berryhill Afterschool	Х	-9,890.60	-337,770.82
Bill Pmt -Check	01/20/2023	1202334	The Gingerbread Ho	X	-8,232.00	-346,002.82
Bill Pmt -Check Bill Pmt -Check	01/20/2023 01/20/2023	1202319 1202308	Kids Discovery 5 Childcare Network N	X	-7,849.29	-353,852.11
Bill Pmt -Check	01/20/2023	1202308	Curious Apples	X X	-6,771.48 -5,937.91	-360,623.59 -366,561.50
Bill Pmt -Check	01/20/2023	1202330	Riley Large Family	â	-5,269.58	-371,831.08
Bill Pmt -Check	01/20/2023	1202315	Grow With Us Learn	x	-4,991.62	-376,822.70
Bill Pmt -Check	01/20/2023	1202314	Grow With Us Learn	Χ	-4,906.08	-381,728.78
Bill Pmt -Check	01/20/2023	1202318	Kids Discovery 2	X	-4,794.26	-386,523.04
Bill Pmt -Check Bill Pmt -Check	01/20/2023 01/20/2023	1202306 1202324	Carolyn Faison Fami Little Warriors Presc	X	-3,035.70	-389,558.74
Bill Pmt -Check	01/20/2023	1202324	Ministry Village Earl	X X	-2,929.36 -2,816.20	-392,488.10 -395,304,30
Bill Pmt -Check	01/20/2023	1202323	La Petite Academy Inc	â	-2,538.00	-395,304.30 -397,842.30
Bill Pmt -Check	01/20/2023	1202301	A Touch of Love Chi	x	-2,298.30	-400,140.60
Bill Pmt -Check	01/20/2023	1202310	Children's Center	X	-2,107.68	-402,248.28
Bill Pmt -Check	01/20/2023	1202304	Bright Starz Learnin	X	-1,971.84	-404,220.12
Bill Pmt -Check Bill Pmt -Check	01/20/2023 01/20/2023	1202323 1202333	Leslie Family Day C St. Ann's Discovery	X	-1,768.68 1,591.93	-405,988.80
Bill Pmt -Check	01/20/2023	1202333	Nanny's New Beginn	X X	-1,581.82 -1,467.10	-407,570.62 -409,037.72
Bill Pmt -Check	01/20/2023	1202321	Klein Family Day Ca	â	-1,138.40	-410,176.12
Bill Pmt -Check	01/20/2023	1202317	Holt Academy, Inc.	Χ	-1,066.37	-411,242.49
					•	•

Early Learning Coalition of Santa Rosa County Reconciliation Detail

11000 · Regions, Period Ending 01/31/2023

Type	Date	Num	Name	Cir	Amount	Dalas
Bill Pmt -Check	01/20/2023	1202316				Balance
Bill Pmt -Check	01/20/2023	1202310	Hatchlings Academy Pullum YMCA	X	-952.34	-412,194.83
Bill Pmt -Check	01/20/2023	1202323	Childcare Network J	X X	-859.40 -727.07	-413,054.23
Bill Pmt -Check	01/20/2023	1202313	First United Methodi	â	-787.27	-413,841.50
Bill Pmt -Check	01/20/2023	1202328	Presley Family Day	x	-583,10 -527,12	-414,424.60
Check	01/25/2023	11252	Employee Solutions	â	-527.12 -30,556.62	-414,951.72
Check	01/25/2023	11252	Empower Annuity In	â	-1,307.99	-445,508.34
Bill Pmt -Check	01/27/2023	1272321	Santa Rosa Commu	x	-715,927.41	-446,816.33
Bill Pmt -Check	01/27/2023	1272311	Kids Discovery 6	x	-226,825.77	-1,162,743.74 1,380,560,54
Bill Pmt -Check	01/27/2023	1272305	Children's Place Pre	x	-137,844.00	-1,389,569.51 1,537,412,54
Bill Pmt -Check	01/27/2023	1272310	Kids Discovery 5	x	-109,754.70	-1,527,413.51 -1,637,168.21
Bill Pmt -Check	01/27/2023	1272303	Beginning Our Futur	x	-108,515.40	-1,745,683.61
Bill Pmt -Check	01/27/2023	1272307	Curious Apples	x	-102,800.34	-1,848,483.95
Bill Pmt -Check	01/27/2023	1272309	Grow With Us Learn	x	-95,317.20	
Bill Pmt -Check	01/27/2023	1272308	Duck Duck Kids LLC	x	-83,835.00	-1,943,801.15 -2,027,636.15
Bill Pmt -Check	01/27/2023	1272301	A Touch of Love Chi	x	-76,758.66	
Bill Pmt -Check	01/27/2023	1272320	Royal Cub Academy	â	-53,649.96	-2,104,394.81
Bill Pmt -Check	01/27/2023	1272302	Beach Kids Learning	x	-49,384.50	-2,158,044.77
Bill Pmt -Check	01/27/2023	1272317	Paradise Child Deve	x	-41,927.16	-2,207,429.27
Bill Pmt -Check	01/27/2023	1272318	Pullum YMCA	â	-37,576,44	-2,249,356.43
Bill Pmt -Check	01/27/2023	1272315	Nanny's New Beginn	x	-34,059.96	-2,286,932.87
Bill Pmt -Check	01/27/2023	1272314	Little Warriors Presc	x		-2,320,992.83
Bill Pmt -Check	01/27/2023	1272316	Navarre Montessori	x	<i>-</i> 28,203.12 -26,617,80	-2,349,195.95
Bill Pmt -Check	01/27/2023	1272323	The Gingerbread Ho	x		-2,375,813.75
Bill Pmt -Check	01/27/2023	1272313	Leslie Family Day C	â	~20,490.93	-2,396,304.68
Bill Pmt -Check	01/27/2023	1272319	Riley Large Family	â	-17,400.00	-2,413,704.68
Bill Pmt -Check	01/27/2023	1272312	Klein Family Day Ca	x	-17,400.00	-2,431,104.68
Bill Pmt -Check	01/27/2023	1272304	Carolyn Faison Fami	x	-14,400.00	-2,445,504.68
Bill Pmt -Check	01/27/2023	1272306	Coastline Christian	â	-14,400.00	-2,459,904.68
Bill Pmt -Check	01/27/2023	1272322	SRCS-Gulf Breeze	â	-13,200.00	-2,473,104.68
Bill Pmt -Check	01/30/2023	1302320	Santa Rosa County	x	-13,200.00	-2,486,304.68
Bill Pmt -Check	01/30/2023	1302310	Curious Apples	â	-89,153.62 -23,635.06	-2,575,458.30
Bill Pmt -Check	01/30/2023	1302315	Kids Discovery 6	x	-22,897.90	-2,599,093.36
Bill Pmt -Check	01/30/2023	1302318	Navarre United Meth	x	-21,807.21	-2,621,991.26
Bill Pmt -Check	01/30/2023	1302323	St. Paul Preschool	x	-17,715.62	-2,643,798.47
Bill Pmt -Check	01/30/2023	1302307	Children's Place Pre	x	-16,105.22	-2,661,514.09
Bill Pmt -Check	01/30/2023	1302309	Connect Christian A	x	-12,515.56	-2,677,619.31
Bill Pmt -Check	01/30/2023	1302316	Little Warriors Presc	x	-12,328.90	-2,690,134.87
Bill Pmt -Check	01/30/2023	1302313	Grow With Us Learn	x	-11,826.41	-2,702,463.77
Bill Pmt -Check	01/30/2023	1302312	Good Shepherd Lut	â	-10,431.00	-2,714,290.18 -2,724,721.18
Bill Pmt -Check	01/30/2023	1302322	St. Ann's Discovery	x	-7,869.02	
Bill Pmt -Check	01/30/2023	1302314	Kids Discovery 5	x	-7,860.60	-2,732,590.20 -2,740,450.80
Bill Pmt -Check	01/30/2023	1302308	Coastline Christian	x	-6,941.80	-2,747,392.60
Bill Pmt -Check	01/30/2023	1302301	Beach Kids Learning	x	-5,926.76	-2,753,319.36
Bill Pmt -Check	01/30/2023	1302306	Children's Learning	â	-5,490.08	-2,758,809.44
Bill Pmt -Check	01/30/2023	1302321	SRCS-Gulf Breeze	x	-4,819.00	-2,763,628,44
Bill Pmt -Check	01/30/2023	1302302	Beginning Our Futur	X	-4,819.00	-2,768,447.44
Bill Pmt -Check	01/30/2023	1302304	Childcare Network N	X	-4,202.90	-2,772,650.34
Bill Pmt -Check	01/30/2023	1302305	Childcare Network O	x	-4,099.20	-2,776,749.54
Bill Pmt -Check	01/30/2023	1302303	Capstone Academy	x	-3,618.83	-2,780,368.37
Bill Pmt -Check	01/30/2023	1302319	Royal Cub Academy	x	-3,024.12	-2,783,392.49
Bill Pmt -Check	01/30/2023	1302311	Duck Duck Kids LLC	â	-2,568.10	-2,785,960.59
Bill Pmt -Check	01/30/2023	1302317	Nanny's New Beginn	â	-1,820.85	-2,785,960.59 -2,787,781.44
Bill Pmt -Check	01/30/2023	12247	Gibson, Wendy	x	-1,020.05	
Check	01/31/2023		- seeing ending	â	-48.00	-2,787,913.86 -2,787,961.86
				••		-2,107,301.00
Total Check	s and Payments				-2,787,961.86	-2,787,961.86

4:07 PM 02/08/23


Early Learning Coalition of Santa Rosa County Reconciliation Detail 11000 · Regions, Period Ending 01/31/2023

Туре	Date	Num	Name	Cir	Amount	Balance
Deposits	and Credits - 9 ite	ems				
Deposit	01/11/2023			Χ	330.00	330.00
Deposit	01/19/2023			X	11,700.00	12,030.00
Deposit	01/31/2023			X	24.37	12,054.37
Deposit	01/31/2023			X	383.99	12,438,36
eposit)	01/31/2023			X	1,762.30	14,200.66
Deposit	01/31/2023			X	31,346.48	45,547.14
eposit	01/31/2023			X	272,632.38	318,179.52
eposit	01/31/2023			X	279,276.53	597,456.05
eposit	01/31/2023			X	361,364.52	958,820.57
Total Dep	osits and Credits				958,820.57	958,820.57
Total Cleared	Transactions			_	-1,829,141.29	-1,829,141.29
leared Balance				_	-1,829,141.29	1,432,432.79
	nd Payments - 13					
ill Pmt -Check	12/09/2022	12208	Tarver, Melanie		-27,99	-27.99
ill Pmt -Check	01/30/2023	C 12250	Owens Real Investm		-5,221.30	-5,249.29
ill Pmt -Check	01/30/2023	12251	Paul G & Susan J R		-1,767.52	-7,016.81
ill Pmt -Check	01/30/2023	12242ع	AT&T		-1,045.19	-8,062.00
ill Pmt -Check		C 12252	Principal Financial G		-1,030.51	-9,092.51
Il Pmt -Check	01/30/2023	C 12243	Complete Technolog		-605.00	-9,697.51
Il Pmt -Check		C 12244	DMS Telecommunic		-522.61	-10,220.12
II Pmt -Check		_ 12245	Empower Annuity In		-381.25	-10,601.37
ill Pmt -Check	01/30/2023	12249	Office Depot		-204.59	-10,805.96
III Pmt -Check	01/30/2023	O 12253	United Way of West		-87.50	-10,893.46
ill Pmt -Check		C 12248	LegalShield		-78.70	-10,972.16
ill Pmt -Check	01/30/2023	C 12241	AFLAC		-68.10	-11,040.26
ill Pmt -Check	01/30/2023	ر 12246	Florida Pest Control	_	-45.00	-11,085.26
Total Che	cks and Payments				-11,085.26	-11,085.26
Total Unclear	red Transactions			_	-11,085.26	-11,085.26
egister Balance a	s of 01/31/2023			_	-1,840,226.55	1,421,347.53
nding Balance					-1,840,226.55	1,421,347.53

Milton 6650 Caroline Street (Hwy 90) Milton, FL 32570



0026285 01 AV 0.468 001 SANTA ROSA COUNTY SCHOOL READINESS COALI OF SANTA ROSA COUNTY 6479 CAROLINE ST STE A MILTON FL 32570-4549



ACCOUNT # 340101125

092 Cycle 27 Enclosures 31 Page 15 of 5

BUSINESS INTEREST CHECKING

December 31, 2022 through January 31, 2023

	SUN	ЛМÁRY I	
Beginning Balance Deposits & Credits Net Interest Earned Withdrawals	\$3,261,574.08 \$958,796.20 + \$24.37 + \$2,759,714.91 -	Minimum Daily Balance Average Monthly Statement Balance Annual Percentage Yield Earned Interest This Period	\$758,832 \$2,779,834 0.01% \$24.37
Fees Automatic Transfers Checks	\$48.00 - \$0.00 + \$28.198.95 -	Average Collected Balance 2022 YTD Interest	\$2,779,834,49 \$152.58
Ending Balance	\$1,432,432.79		

01/11	University of FL Edi Rymnts Santa Rosa CO Ap0000955722	330.00,/
01/19	Santa Rosa Count Vendor Pmt Early Learning 2941	11,700.00
01/30	State of Florida Payments 0008santa Rosa 112899480382894	383.99
01/30	State of Florida Payments 0008santa Rosa 112899480382893	272,632.38
01/31	State of Florida Payments 0008santa Rosa 112899480386318	1,762.30
01/31	State of Florida Payments 0008santa Rosa 112899480386328	31,346.48
01/31	State of Florida Payments 0008santa Rosa 112899480386321	279,276.53
01/31	State of Florida Payments 0008santa Rosa 112899480386316	361,364.52

	INTEREST
01/31	Interest Payment 24.37 U
	WITHDRAWALS
01/11 01/12 01/13	Hing III Earlyleam Early Learning 526 29,577,45 Empower Retiremt Empower 0005santa Rosa 706318397296 1,306,60 Early Learning C Corp Pay Early Lea -Sett-Tms ACH 48,913,45 /
01/20 01/25	Early Learning C Corp Pay Early Lea -Sett-Tms ACH Early Learning C Corp Pay Early Lea -Sett-Tms ACH 307,087.69 Hhg III Earlyleam Early Learning 526 30,556.62
01/26 01/27	Empower Empower 0005santa Rosa 200024316136 1,307.99 Early Learning C Corp Pay Early Lea -Sett-Tms ACH 2,039,488.35

For all your banking needs, please call Regions Preferred Banking Center at 1-809-761-2265 or visit us on the Internet at www.regions.com. (TTY/TDD 1-800-374-5791)







SANTA ROSA COUNTY SCHOOL READINESS COALI OF SANTA ROSA COUNTY 6479 CAROLINE ST STE A MILTON FL 32570-4549

ACCOUNT #	3401011251
	092
Cycle	27
Enclosures	31
Page	2 of 5

WITHDRAWALS (CONTINUED)

01/30 Early Learning C Corp Pay Early Lea

-Sett-Tms ACH

301,476.76

Total Withdrawals

\$2,759,714.91

FEES

01/09

Analysis Charge

12-22

48.00

			CHECKS		
Date	Check No.	Amount	Date	e Check No.	Amount
01/10	12015	44.44	. 01/1	13 12227	60,00
01/03	12184 *	3.82	01/1		171.96
01/10	12193 *	21.91	01/1		390.00
01/10	12205 *	21.91	01/1	17 12230	750.00
01/19	12214 *	8,236,80	01/1	17 12231	32.00
01/05	12215	68.10	01/1	19 12232	227.00
01/05	12216	525.86	01/1		68.39
01/04	12217	45.00	01/1		39.27
01/03	12218	142.84	01/1		3,247.70
01/03	12220 *	78.70	01/1		367.22
01/03	12221	93.03	01/2		212.00
01/04	12222	227.00	01/3		41.54
01/03	12223	187.03	01/2		221.94
01/04	12224	5,221.30	01/1	· — — - •	4,400.00
01/10	12225	1,767.52	01/3		132.42
01/05	12226	1,152,25		, ,	, 02. 12

^{*} Break In Check Number Sequence.

Total Checks \$28,198.95

DAILY BALANCE SUMMARY						
Date	Balance	Date	Balance	Date	Balance	
01/03	3,261,068.66	01/12	3,221,302.93	01/24	2,858,867,84	
01/04	3,255,575.36	01/13	3,172,329,48	01/25	2,828,311.22	
01/05	3,253,829.15	01/17	3,166,585,52	01/26	2,826,781.29	
01/09	3,253,781.15	01/18	3,162,931,33	01/27	787,292,94	
01/10	3,251,925.37	01/19	3,166,167,53	01/30	758.832.55	
01/11	3,222,609.53	01/20	2,859,079.84	01/31	1,432,432.79	

You may request account disclosures containing terms, fees, and rate information (if applicable) for your account by contacting any Regions office.





Check# 12226

SANTA ROSA COUNTY SCHOOL READINESS COALI OF SANTA ROSA COUNTY 6479 CAROLINE ST STE A MILTON FL 32570-4549



\$60.00

Check# 12228

01/13/2023

Check# 12227

\$1152.25

ACCOUNT#

3401011251

\$171.96

01/17/2023

PARTO Pro-Cesor P.Or - Ketay Hardyran Gere Three Hundred Newly and CO100

Check# 12229

Check# 12232

PARTORIC SECTION BACK

Check# 12235

Carronel Co-orona that

Forty-One and GO105"

Check# 12238

CHENTO GENOA WINNS

Check# 12247

+012247# COG31046460 3401044251#


01/31/2023

18

SANTA ROSA COUNTY SCHOOL READINESS COALI OF SANTA ROSA COUNTY 6479 CAROLINE ST STE A MILTON FL 32570-4549

Melina Sheter

\$132.42



ACCOUNT#

3401011251

Early Learning Coalition of Santa Rosa County Balance Sheet

As of February 28, 2023

	Feb 28, 23
ASSETS Current Assets Checking/Savings 11000 · Regions	294,318.54
11010 · Petty Cash	23.50
Total Checking/Savings	294,342.04
Accounts Receivable 11400 · Grants Receivable	2,912,046.71
11500 · TAP	486.20
Total Accounts Receivable	2,912,532.91
Other Current Assets 13000 · Prepaid Expenses	432,226.00
Total Other Current Assets	432,226.00
Total Current Assets	3,639,100.95
Fixed Assets 15000 · Furniture and Equipment 17100 · Accum Depr - Furn and Equip	34,891.50 -34,891.50
Total Fixed Assets	0.00
Other Assets 18700 · Security Deposits Asset	6,905.70
Total Other Assets	6,905.70
TOTAL ASSETS	3,646,006.65
LIABILITIES & EQUITY Liabilities Current Liabilities Accounts Payable 20100 · Accounts Payable	645,237.29
Total Accounts Payable	645,237.29
Other Current Liabilities 20200 · Grant Advances	2,373,285.00
24100 · Accrued Leave and Payroll 24200 · Accrued Expenses 25800 · Unearned or Deferred Revenue	59,776.00 1,050.00 422,015.20
Total Other Current Liabilities	2,856,126.20
Total Current Liabilities	3,501,363.49
Total Liabilities	3,501,363.49
Equity 32000 · Unrestricted Net Assets Net Income	1 4 5,010.11 -366.95
Total Equity	144,643.16
TOTAL LIABILITIES & EQUITY	3,646,006.65

1:19 PM 20 03/30/23 Accrual Basis

Early Learning Coalition of Santa Rosa County Profit & Loss Budget vs. Actual - Month FY 2022-2023

February 2023

	Feb 23	Budget	\$ Over Budget	% of Budget
Income				
43400 · DOE/FLOEL Grants	1,113,707.99	1,584,593.32	-470,885.33	70.3%
43429 · Local Match	3,900.00	3,900.00	0.00	100.0%
43430 · Other Grants	0.00	694.50	-694.50	0.0%
43450 · Interest Income-Restricted	8.77	22.00	-13.23	39.9%
44400 · TAP Program	486.20	2,071.67	-1,585.47	23.5%
44475 · UFLCL-ELF	2,580.00	169.17	2,410.83	1,525.1%
44500 - Public Contributions	9.06	0.00	9.06	100.0%
46800 · In-Kind Match Revenue	0.00	6,166.67	-6,166.67	0.0%
Total Income	1,120,692.02	1,597,617.33	-476,925.31	70.1%
Gross Profit	1,120,692.02	1,597,617.33	-476,925.31	70.1%
Expense				
60000 · Salary & Wages	43,479.12	52,006.58	-8,527.46	83.6%
60050 · Fringe Benefits	12,487.30	15,404.16	-2,916.86	81.1%
60130 · Communication Cost	2,367.24	1,807.00	560.24	131.0%
60135 · Postage & Freight	24.60	46.17	-21.57	53.3%
60145 · Contract Services	1,045,591.39	1,382,461.33	-336,869.94	75.6%
60195 · Equipment - Rental/Lease	0.00	359.25	-359.25	0.0%
60200 · Equipment and Other Capital	0.00	2,071.25	-2,071.25	0.0%
60210 · Bank Charges	48.00	79.75	-31.75	60.2%
60220 · Insurance	455.58	552.24	-96.66	82.5%
60240 · Maintenance and Repair	0.00	315.00	-315.00	0.0%
60250 · Materials and Supplies	579.20	116,440.41	-115,861.21	0.5%
60270 · Membership & Subscriptions	352.16	259.58	92.58	135.7%
60300 · Professional Services	1,595.69	3,390.93	-1,795.24	47.1%
60310 · Publication and Printing Cost	0.00	105.67	-105.67	0.0%
60330 · Rental Cost	8,331.54	8,974.84	-643.30	92.8%
60350 · Training and Education Cost	300.00	1,322.42	-1,022.42	22.7%
60370 · Travel Cost	253.77	3,665.50	-3,411.73	6.9%
60400 · Office Supplies & Furniture <1k	1,847.57	1,023.92	823.65	180.4%
60500 · Information Technology	311.65	857.50	-545.85	36.3%
60600 · Employee Related Expenses	285.05	301.33	-16.28	94.6%
60900 · Miscellaneous Expenses	264.64	5.83	258.81	4,539.3%
67800 · In-Kind Match Expense	0.00	6,166.67	-6,166.67	0.0%
Total Expense	1,118,574.50	1,597,617.33	-479,042.83	70.0%
Net Income	2,117.52	0.00	2,117.52	100.0%

1:20 PM 03/30/23 Accrual Basis

Early Learning Coalition of Santa Rosa County Profit & Loss Budget vs. Actual - YTD FY 2022-2023 July 2022 through February 2023

	Jul '22 - Feb 23	Budget	\$ Over Budget	% of Budget
Income				
43400 · DOE/FLOEL Grants	9,721,823.80	12,676,746.72	-2,954,922.92	76.7%
43429 · Local Match	31,200.17	31,200.00	0.17	100,0%
43430 · Other Grants	8,334.00	5,556.00	2,778.00	150.0%
43450 · Interest Income-Restricted	98.47	176.00	-77.53	55.9%
44400 · TAP Program	486.20	16,573.32	-16,087.12	2.9%
44475 · UFLCL-ELF	2,910.00	1,353.32	1,556.68	215.0%
44500 · Public Contributions	232.40	0.00	232.40	100.0%
46400 · Other Types of Income	0.00	0.00	0.00	0.0%
46800 · In-Kind Match Revenue	41,446.27	49,333.36	<i>-</i> 7,887.09	84.0%
Total Income	9,806,531.31	12,780,938.72	-2,974,407.41	76.7%
Gross Profit	9,806,531.31	12,780,938.72	-2,974,407.41	76.7%
Expense				
60000 · Salary & Wages	401,864.88	416,052.64	-14,187.76	96.6%
60050 · Fringe Benefits	102,299.55	123,233.32	-20,933.77	83.0%
60100 · Advertising & Public Relations	0.00	0.00	0.00	0.0%
60130 · Communication Cost	15,699.70	14,456.00	1,243.70	108.6%
60135 · Postage & Freight	294.67	369.32	-74.65	79.8%
60145 · Contract Services	9,077,910.81	11,059,690.68	-1 ,981,779.87	82.1%
60160 · Depreciation and Use Allowance	0.00	0.00	0.00	0.0%
60195 · Equipment - Rental/Lease	2,540.94	2,874.00	-333.06	88.4%
60200 · Equipment and Other Capital	0.00	16,570.00	-16,570.00	0.0%
60210 · Bank Charges	462.52	638.00	-175.48	72.5%
60220 · Insurance	3,573.44	4,417.96	-844.52	80.9%
60240 · Maintenance and Repair	6,958.07	2,520.00	4,438.07	276.1%
60250 · Materials and Supplies	35,095.58	931,523.36	-896,427.78	3.8%
60270 · Membership & Subscriptions	3,205.14	2,076.68	1,128.46	154.3%
60300 · Professional Services	25,959.40	27,127.36	-1,167.96	95.7%
60310 · Publication and Printing Cost	335.02	845.36	-510.34	39.6%
60330 · Rental Cost	65,731.36	71,798.68	-6,067.32	91.5%
60350 · Training and Education Cost	2,909.67	10,579.32	-7,669.65	27.5%
60370 · Travel Cost	5,060.02	29,324.04	-24,264.02	17.3%
60400 · Office Supplies & Furniture <1k	9,560.15	8,191.32	1,368.83	116.7%
60500 - Information Technology	3,361.88	6,860.00	-3,498.12	49.0%
60600 · Employee Related Expenses	1,366.54	2,410.64	-1,044.10	56.7%
60900 · Miscellaneous Expenses	1,262.65	46.68	1,215.97	2,704.9%
67800 · In-Kind Match Expense	41,446.27	49,333.36	-7,887.09	84.0%
Total Expense	9,806,898.26	12,780,938.72	-2,974,040.46	76.7%
Net Income	-366.95	0.00	-366.95	100.0%

Early Learning Coalition of Santa Rosa County Reconciliation Summary 11000 · Regions, Period Ending 02/28/2023



	Feb 28, 23	
Beginning Balance Cleared Transactions		1,432,432.79
Checks and Payments - 109 items Deposits and Credits - 7 items	-1,085,644.72 10,946.99	
Total Cleared Transactions	-1,074,697.73	
Cleared Balance		357,735.06
Uncleared Transactions Checks and Payments - 21 items	-63,416.52	
Total Uncleared Transactions	-63,416.52	
Register Balance as of 02/28/2023		294,318.54
New Transactions Checks and Payments - 2 items Deposits and Credits - 8 items	-26,400.00 1,822,294.19	<u></u>
Total New Transactions	1,795,894.19	
Ending Balance		2,090,212.73

Early Learning Coalition of Santa Rosa County Reconciliation Detail 11000 - Regions, Period Ending 02/28/2023

Туре	Date	Num	Name	Cir	Amount	Balance
Beginning Balance Cleared Transa	actions			 -		1,432,432.79
	Payments - 109	items			•	
Bill Pmt -Check	01/30/2023	12250	Owens Real Investm	Х	-5,221.30	-5,221,30
Bill Pmt -Check	01/30/2023	12251	Paul G & Susan J R	X	-1,767.52	-6,988.82
Bill Pmt -Check	01/30/2023	12242	AT&T	Х	-1,045.19	-8,034.01
Bill Pmt -Check	01/30/2023	12252	Principal Financial G	X	-1,030.51	-9,064.52
Bill Pmt -Check Bill Pmt -Check	01/30/2023	12243	Complete Technolog	X	-605.00	-9,669.52
Bill Pmt -Check	01/30/2023 01/30/2023	122 44 12245	DMS Telecommunic	X	-522.61	-10,192.13
Bill Pmt -Check	01/30/2023	12245	Empower Annuity In	X	-381.25	-10,573.38
Bill Pmt -Check	01/30/2023	12248	United Way of West LegalShield	X X	-87.50 -70.70	-10,660.88
Bill Pmt -Check	01/30/2023	12241	AFLAC	â	-78.70 -68.10	-10,739.58
Bill Pmt -Check	01/30/2023	12246	Florida Pest Control	x	-66.10 -45.00	-10,807.68
Check	02/08/2023	282301	Employee Solutions	x	-29,359.37	-10,852.68 -40,212.05
Check	02/08/2023	282302	Empower Annuity In	x	-1,306.60	-41,518.65
Check	02/09/2023		,	Χ	-48.00	-41,566.65
Bill Pmt -Check	02/13/2023	12267	West Florida Baptist	Х	-186,575.40	-228,142.05
Bill Pmt -Check	02/13/2023	2152301	Children's Learning	Χ	-47,417.70	-275,559.75
Bill Pmt -Check	02/13/2023	12261	Holley By The Sea Y	Χ	-17,226.00	-292,785.75
Bill Pmt -Check	02/13/2023	12255	Dandes Family Day	Х	-13,800.00	-306,585.75
Bill Pmt -Check Bill Pmt -Check	02/13/2023	12266	Megela, Jennifer	Х	-13,200.00	-319,785.75
Bill Pmt -Check	02/13/2023 02/13/2023	12265	McCloskey, Cindy	X	-13,200.00	-332,985.75
Bill Pmt -Check	02/13/2023	12254 12263	Bartlett Family Day	X	-13,200.00	-346,185.75
Bill Pmt -Check	02/13/2023	12260	Lee, Priscilla Hardin, Charlotte	X X	-13,200.00	-359,385.75
Bill Pmt -Check	02/13/2023	12258	Glassman, Bryttani	X	-13,200.00	-372,585.75
Bill Pmt -Check	02/13/2023	12264	Mazour, Mary	â	-12,000.00 -12,000.00	-384,585.75
Bill Pmt -Check	02/13/2023	12277	Regions Bank	x	-2,694.34	-396,585.75 -399,280.09
Bill Pmt -Check	02/13/2023	12274	Office Pride	x	-1,627.00	-400,907.09
Bill Pmt -Check	02/13/2023	12268	AT&T	x	-1,058.50	-401,965.59
Bill Pmt -Check	02/13/2023	12284	Tarver, Melanie	Х	-1,000.00	-402,965.59
Bill Pmt -Check	02/13/2023	12286	Verizon Wireless	Х	-451.36	-403,416.95
Bill Pmt -Check	02/13/2023	12285	The Discovery Source	Х	-448.00	-403,864.95
Bill Pmt -Check	02/13/2023	12278	RJ Young Company	X	-367.22	-404,232.17
Bill Pmt -Check Bill Pmt -Check	02/13/2023	12271	FPL Northwest FL	X	-348.21	-404,580.38
Bill Pmt -Check	02/13/2023 02/13/2023	12282 12269	Slepica, Amanda	X	-300.00	-404,880.38
Bill Pmt -Check	02/13/2023	12283	Beck, Tanya Staples Advantage	X X	-225.00	-405,105.38
Bill Pmt -Check	02/13/2023	12279	Santa Rosa County	â	-174.47 425.00	-405,279.85
Bill Pmt -Check	02/13/2023	12270	Complete Technolog	x	-125.00 -120.00	-405,404.85
Bill Pmt -Check	02/13/2023	12280	Saye, Megan	x	-45.56	-405,524.85 -405,570.41
Bill Pmt -Check	02/13/2023	12272	Gibson, Wendy	x	-4 5.17	-405,615.58
Bill Pmt -Check	02/13/2023	12276	Redwire	X	-39.27	-405,654.85
Bill Pmt -Check	02/14/2023	12287	Goleman, Aaron	Х	-170.00	-405,824.85
Bill Pmt -Check	02/14/2023	12288	Peacher, Mary Chan	X	-20.55	-405,845.40
Bill Pmt -Check	02/21/2023	2212322	Kids Discovery 6	X	-45,115.91	-450,961.31
Bill Pmt -Check Bill Pmt -Check	02/21/2023	2212335	Santa Rosa County	X	-37,296.95	-488,258.26
Bill Pmt -Check	02/21/2023	2212312	Deliverance Tabern	X	-35,774.67	-524,032.93
Bill Pmt -Check	02/21/2023 02/21/2023	2212302	Beginning Our Futur	X	-26,002.73	-550,035.66
Bill Pmt -Check	02/21/2023	2212334 2212339	Royal Cub Academy	X	-18,882.23	-568,917.89
Bill Pmt -Check	02/21/2023	2212305	Young Achievers Pr Capstone Academy	X	-16,227.00	-585,144.89
Bill Pmt -Check	02/21/2023	2212309	Childcare Network O	X X	-12,637.18	-597,782.07
Bill Pmt -Check	02/21/2023	2212330	Paradise Child Deve	â	-12,394.13	-610,176.20
Bill Pmt -Check	02/21/2023	2212303	Berryhill Afterschool	x	-12,281.54 -12,180.15	-622,457.74
Bill Pmt -Check	02/21/2023	2212337	The Gingerbread Ho	â	-9,682.32	-634,637.89 -644,320,21
Bill Pmt -Check	02/21/2023	2212321	Kids Discovery 5	x	-8,700.58	-653,020.79
Bill Pmt -Check	02/21/2023	2212308	Childcare Network N	x	-7,420.97	-660,441.76
Bill Pmt -Check	02/21/2023	2212311	Curious Apples	X	-7,328.50	-667,770.26
Bill Pmt -Check	02/21/2023	2212333	Riley Large Family	X	-5,572.74	-673,343.00
Bill Pmt -Check	02/21/2023	2212316	Grow With Us Learn	Χ	-5,094.93	-678,437.93
Bill Pmt -Check	02/21/2023	2212320	Kids Discovery 2	Χ	-4,466.69	-682,904.62
Bill Pmt -Check	02/21/2023	2212301	A Touch of Love Chi	Х	-3,830.90	-686,735.52
Bill Pmt -Check	02/21/2023	2212306	Carolyn Faison Fami	X	-3,683.85	-690,419.37
Bill Pmt -Check Bill Pmt -Check	02/21/2023	2212328	Ministry Village Earl	X	-2,813.20	-693,232.57
Bill Pmt -Check	02/21/2023 02/21/2023	2212327 2212324	Little Warriors Presc	X	-2,748.55	-695,981.12
Dan in Toneon	VEIE 112023	44 14324	La Petite Academy Inc	Х	-2,590.90	-698,572.02

Early Learning Coalition of Santa Rosa County Reconciliation Detail 11000 · Regions, Period Ending 02/28/2023

Туре	Date	Num	Name	Clr	Amount	Balance
Bill Pmt -Check	02/21/2023	2212310	Children's Center			
Bill Pmt -Check	02/21/2023	2212310	Leslie Family Day C	X X	-2,535.45 3 464 73	-701,107.47
Bill Pmt -Check	02/21/2023	2212318	Hatchlings Academy	â	-2,161.72 -2,138.09	-703,269.19
Bill Pmt -Check	02/21/2023	2212317	Grow With Us Learn	x	-1,949.30	-705,407.28 -707,356.58
Bill Pmt -Check	02/21/2023	2212304	Bright Starz Learnin	X	-1,855.64	-709,212.22
Bill Pmt -Check	02/21/2023	2212307	Childcare Network J	Χ	-1,716.06	-710,928.28
Bill Pmt -Check	02/21/2023	2212315	Grow With Us Learn	Х	-1,514.96	-712,443.24
Bill Pmt -Check Bill Pmt -Check	02/21/2023	2212336	St. Ann's Discovery	X	-1,509.76	-713,953.00
Bill Pmt -Check	02/21/2023 02/21/2023	2212329 2212323	Nanny's New Beginn	X	-1,505.60	-715,458.60
Bill Pmt -Check	02/21/2023	2212323	Klein Family Day Ca Holt Academy, Inc.	X X	-1,089.40	-716,548.00
Bill Pmt -Check	02/21/2023	2212332	Pullum YMCA	x	-1,020.55 -799.40	-717,568.55
Bill Pmt -Check	02/21/2023	2212313	Destiny's Child Lear	x	-700.00	-718,367.95 -719,067.95
Bill Pmt -Check	02/21/2023	2212314	First United Methodi	x	-583.10	-719,651.05
Bill Pmt -Check	02/21/2023	2212331	Presley Family Day	X	-527.12	-720,178,17
Bill Pmt -Check	02/21/2023	2212338	UWF Educational R	X	-443.80	-720,621.97
Bill Pmt -Check	02/21/2023	2212326	Little Red School Ho	Х	-303.71	-720,925.68
Check	02/22/2023	2222304	Employee Solutions	Х	-28,680.26	-749,605.94
Check	02/22/2023	2222305	Empower Annuity In	Χ	-1,790.05	-751,395.99
Bill Pmt -Check	02/24/2023	12301	Saye, Megan	Х	-462.61	-751,858.60
Bill Pmt -Check Bill Pmt -Check	02/24/2023 02/28/2023	12299 2282320	Hauth, Kim	X	-153.60	-752,012.20
Bill Pmt -Check	02/28/2023	2282320	Santa Rosa County	X	-80,409.50	-832,421.70
Bill Pmt -Check	02/28/2023	2282310	Kids Discovery 6 Curious Apples	X	-36,260.45	-868,682.15
Bill Pmt -Check	02/28/2023	2282318	Navarre United Meth	X X	-20,233.70	-888,915.85
Bill Pmt -Check	02/28/2023	2282313	Grow With Us Learn	x	-19,671.61 -19,462.06	-908,587.46
Bill Pmt -Check	02/28/2023	2282323	St. Paul Preschool	x	-19,462.06 -15,892.94	-928,049.52
Bill Pmt -Check	02/28/2023	2282307	Children's Place Pre	x	-14,502.14	-943,942.46 -958,444.60
Bill Pmt -Check	02/28/2023	2282322	St. Ann's Discovery	x	-13,372.73	-971,817.33
Bill Pmt -Check	02/28/2023	2282314	Kids Discovery 5	X	-12,653.57	-984,470.90
Bill Pmt -Check	02/28/2023	2282316	Little Warriors Presc	X	-12,199.63	-996,670.53
Bill Pmt -Check	02/28/2023	2282308	Coastline Christian	Χ	-11,949.90	-1,008,620,43
Bill Pmt -Check	02/28/2023	2282309	Connect Christian A	Х	-10,915.95	-1,019,536.38
Bill Pmt -Check	02/28/2023	2282312	Good Shepherd Lut	Χ	-8,675.42	-1,028,211.80
Bill Pmt -Check	02/28/2023	2282302	Beginning Our Futur	Х	-7,991.00	-1,036,202.80
Bill Pmt -Check Bill Pmt -Check	02/28/2023	2282321	SRCS-Gulf Breeze	X	-7,960.50	-1,044,163.30
Bill Pmt -Check	02/28/2023 02/28/2023	2282304 2282305	Children Network N	X	-7,808.00	-1,051,971.30
Bill Pmt -Check	02/28/2023	2282303	Childcare Network O Capstone Academy	X X	-7,252.90 5,503.74	-1,059,224.20
Bill Pmt -Check	02/28/2023	2282301	Beach Kids Learning	â	-5,503.74 -5,433.88	-1,064,727.94
Bill Pmt -Check	02/28/2023	2282306	Children's Learning	x	-5,433.66 -5,184.31	-1,070,161.82 1,075,346,13
Bill Pmt -Check	02/28/2023	2282311	Duck Duck Kids LLC	x	-4,587.20	-1,075,346.13 -1,079,933.33
Bill Pmt -Check	02/28/2023	2282319	Royal Cub Academy	x	-3,606.89	-1,079,955.55
Bill Pmt -Check	02/28/2023	2282317	Nanny's New Beginn	X	-2,104.50	-1,085,644,72
Tatal Observ	1			-		
	s and Payments				-1,085,644.72	-1,085,644.72
	d Credits - 7 ite	ms				
Deposit	02/01/2023			X	1,370.00	1,370.00
Deposit	02/08/2023			X	550.00	1,920.00
Deposit Bill Pmt -Check	02/10/2023	40075	December M. O.	Х	9.06	1,929.06
Deposit	02/13/2023 02/17/2023	12275	Peacher, Mary Chan	X	0.00	1,929.06
Deposit	02/24/2023			X X	8,349.16	10,278.22
Deposit	02/28/2023			x	660.00 8.77	10,938.22 10,946,99
Total Depos	its and Credits			-	10,946.99	10,946.99
Total Cleared T	ransactions			_	-1,074,697.73	-1,074,697.73
Cleared Balance				_	-1,074,697.73	357,735.06
Uncleared Trai						•
Bill Pmt -Check	Payments - 21 i		Tanan Malauti			
Bill Pmt -Check	12/09/2022 01/30/2023	12208 12249	Tarver, Melanie		-27.99	-27.99
Bill Pmt -Check		12249	Office Depot Eubank Family Child		-204.59	-232.58
Bill Pmt -Check	02/13/2023	5€12256	Dara's Playhouse		-13,200.00 -13,200.00	-13,432.58 -26,632.58
Bill Pmt -Check	02/13/2023 PM	rt12262	Kidco Home Daycar		-13,200.00	-26,632.58 -39,832.58
	110				10,200.00	-00,002.00

Early Learning Coalition of Santa Rosa County Reconciliation Detail 11000 · Regions, Period Ending 02/28/2023

Туре	Date	Num	Name	Cir	Amount	Balance
Bill Pmt -Check	02/13/2023	C. 12259	Gordon Family Day		-13,200,00	-53,032,58
Bill Pmt -Check	02/13/2023	12281	Schundelmier, Cindy		-18.24	-53,050.82
Bill Pmt -Check	02/13/2023	12273	Office Depot		-16.09	-53,066,91
Bill Pmt -Check	02/24/2023	C 12294	Owens Real Investm		-5,221.30	-58,288.21
Bill Pmt -Check	02/24/2023	C 12295	Paul G & Susan J R		-1,767.52	-60,055.73
Bill Pmt -Check	02/24/2023	12296	Principal Financial G		-748.47	-60,804.20
Bill Pmt -Check	02/24/2023	12292 م	DMS Telecommunic		-528.87	-61,333.07
Bill Pmt -Check	02/24/2023	C 12290	Association of Early		-450.00	-61,783.07
Bill Pmt -Check	02/24/2023	12291 ے	Complete Technolog		-400.00	-62,183.07
Bill Pmt -Check	02/24/2023	12298	Teachstone		-300.00	-62,483.07
Bill Pmt -Check	02/24/2023	c 12297	Staples Advantage		-220.25	-62,703.32
Bill Pmt -Check	02/24/2023	12302	Schundelmier, Cindy		-208.00	-62,911.32
Bill Pmt -Check	02/24/2023	c 12303	Stuckey, Melissa		-208.00	-63,119.32
Bill Pmt -Check	02/24/2023	C 12300	Peterson Shannon		-150.40	-63,269.72
Bill Pmt -Check	02/24/2023	12293 ے	LegalShield		-78.70	-63,348.42
Bill Pmt -Check	02/24/2023	C 12289	AFLAC	<u>.</u>	-68.10	-63,416.52
Total Ched	cks and Payment	ts			-63,416.52	-63,416.52
Total Unclear	red Transactions				-63,416.52	-63,416.52
Register Balance as	s of 02/28/2023				-1,138,114.25	294,318.54
New Transac						
	nd Payments - 2					
Bill Pmt -Check	03/08/2023	12305	Kidco Home Daycar		-13,200.00	-13,200.00
Bill Pmt -Check	03/08/2023	12304	Dara's Playhouse	_	-13,200.00	-26,400.00
Total Ched	cks and Payment	s			-26,400.00	-26,400.00
	and Credits - 8 i	tems				
Deposit	03/03/2023				54.91	54.91
Deposit	03/03/2023				400,995.85	401,050.76
Deposit	03/03/2023				1,052,857.01	1,453,907.77
Deposit	03/06/2023				431.57	1,454,339.34
Deposit	03/06/2023				50,894.25	1,505,233.59
Deposit	03/06/2023				290,660.60	1,795,894.19
Deposit	03/08/2023	DEP	Dara's Playhouse		13,200.00	1,809,094.19
Deposit	03/08/2023	DEP	Kidco Home Daycar		13,200.00	1,822,294.19
Total Depo	osits and Credits				1,822,294.19	1,822,294.19
Total New Tra	ansactions				1,795,894.19	1,795,894.19
Ending Balance				_	657,779.94	2,090,212.73
				=	 ;	

Milton 6650 Caroline Street (Hwy 90) Milton, FL 32570

RECEIVED
MAR 0 6 2023

BX: 1,111,111,111,111,111,111,111,111

Valore Penlan 3/9/23

դականերարկանիկինիկինինինինինին

0026165 01 AV 0.468 001 SANTA ROSA COUNTY SCHOOL READINESS COALI OF SANTA ROSA COUNTY 6479 CAROLINE ST. STE A MILTON FL 32570-4549

BECTOMS REEFBARED DAILURA

ACCOUNT #

3401011251

Cycle

092 27

Enclosures Page

41 1 of 6

BUSINESS INTEREST CHECKING

February 1, 2023 through February 28, 2023

		SUM	MARY .	
Beginning Balance Deposits & Credits	\$1,432,432.79		Minimum Daily Balance	\$357,726
Net Interest Earned	\$10,938.22 \$8.77	+	Average Monthly Statement Balance Annual Percentage Yield Earned	\$1,145,031 0.01%
Withdrawals Fees	\$757,266.78 \$48.00		Interest This Period Average Collected Balance	\$8.77
Automatic Transfers	\$0.00	+	2023 YTD Interest	1,143,838.90 \$33.14
Checks Ending Balance	\$328,329.94 \$357,735.06	.		

				DEP	SIIS 8	ORED	līš.				
02/01 02/08 02/10	University of F University of F Amznyj07lcyd	L Edi Pym	nts Santa	Rosa CO	Ap00009	62164	z 6			1,370.00 550.00 9.06	١٧
02/17 02/24	Deposit - Than University of F	ik You 🦠	, e - 5 -							8,349.16 660.00	
							Total	Deposits	& Credits	\$10,938.22	
100				are and	ANTER	EST					
02/28	Interest Payme	∍nt								8.77	V

02/08	Hhg III Earlylearn Early Learning 526 29,359,37
02/09	Empower Empower 0005santa Rosa 697918501097 1,306,60,
02/15	Early Learning C Corp Pay Early Lea Sett-Tms ACH 47,417,70
02/21	Early Learning C Corp Pay Early Lea Sett-Tms ACH
02/22	Hhg III Earlylearn Early Learning 526 28,680.26
02/23	Empower
02/28	Early Learning C Corp Pay Early Lea -Sett-Tms ACH 333,632.52

For all your banking needs, please call Regions Preferred Banking Center at 1-800-761-2265 or visit us on the Internet at www.regions.com. (TTY/TDD 1-800-374-5791)





SANTA ROSA COUNTY SCHOOL READINESS COALL OF SANTA ROSA COUNTY 6479 CAROLINE ST STE A MILTON ET 32570-4549

ACCOUNT#

340/101/1251

Cycle Enclosures Page 092 27 41 2 of 6

震震

02/09 Analysis Charge 0

48.00

			Succeeding the second of the s
Date	Check No.	Amount	Date Check No. Amount
02/07	12241	68.10 V	02/22 12268 1,058.50
02/06	12242	1,045.19	02/17 12269 225.00
02/02	12243	605,00	02/16 12270 120.00,
02/07	12244	522.61	02/17 12271 348.21
02/13	12245	381.25	02/28 12272 45.17
02/03 02/06	12246 12248 *	45.00	02/17 12274 * 1,627.00
02/06	12250 *	78.70 J 5,221.30 L	02/21 12276 * 39.27
02/27	12251	1,767.52	02/21 12277 2,694.34
02/07	12252	1,030.51	02/17 12278 367:22 02/16 12279 125.00
02/06	12253	87.50	
02/16	12254	13,200.00v	0044
02/16	. 12255	13,800.00	02/17 12282 * 300,00 ₀ 02/17 12283 174.47 ₂
02/17:	. 12258 *:	12,000.00	02/22 12284 1,000.00
02/15	12260 *	13,200.00 _{./}	02/21 12285 448.00
02/24	12261	17,226.00	12286 451.36
02/16	12263 *	13,200.00	02/21 12287 170.00 ,
02/16	12264	12,000,00 🗸	12288 20.55
02/ 2 7 02/16		13,200,007	02/27 12299 * 153.60 \(\tag{7}
02/17	12267	13,200.00 J 186,575.40 J	02/24 12301.* 462.61 _√
	(220)	190,019.40	

^{*} Break in Check Number Sequence,


Total Checks \$328,329.94

			AND BAILYBALANGE SPRIMARYOUS CONTROL	
	Date	Balance	Date Balance Date	Balance
	02/01	1,433,802.79	02/09 1,394,934.91 02/21	756,579.44
	02/02 02/03	1,433,197.79 1,433,152.79	02/10 1,394,943.97 02/22 02/13 1,394,562.72 02/23	725,840,68
•••	02/06	1,426,720.10	02/13 1,394,562.72 02/23 02/15 1,333,924.47 02/24	724,050.63 706,525.10
· : .	02/07 02/08	1,425,098,88	02/16 1,268,279.47 02/27	691,403.98
,		1,396,289.51	02/17 1,075,011.33 02/28	357,735.06

You may request account disclosures containing terms, fees, and rate information (if applicable) for your account by contacting any Regions office.



SANTA ROSA COUNTY SCHOOL READINESS COALI OF SANTA ROSA COUNTY 6479 CAROLINE ST STE A MILTON FL 32570-4549



ACCOUNT#

3401011251



Check# 12265

SANTA ROSA COUNTY SCHOOL READINESS COALI OF SANTA ROSA COUNTY 6479 CAROLINE ST STE A MILTON FL 32570-4549

02/27/2023 \$13200.00

· Melion Stilly.

\$348.21

Meliny Struber

Dilion Huses

\$125.00

\$ **125.00

PD12258F COE31CAGGGC 34D1011251F

POISSIN CONSTOURNESS SUDICITIES

Check# 12276 02/21/2023 \$39,27


April 10155146 NOTSTORESHE STORESTOR

02/17/2023

\$70-003-6713 \$400 Antike Am Man, FL 32375

SAVYO THE FPL Northwest FL

Check# 12271.



ACCOUNT #

34010132

Check# 12283

Check# 12279

02/17/2023

02/16/2023

\$174.47

Milma Shavey

Check# 12284

D12254 #0631046681 3401041251*

02/22/2023 \$1000.00 Check# 12285 02/21/2023 \$448.00

Melina Shuber

DAILY FEE

Florida's Division of Early Learning SLIDING FEE SCHEDULE

----- Annual Gross Income - Number of persons in Family --

ELC of Santa Rosa County Effective July 1, 2022

FPL as indicated unless exceeds 9 10 11 12 13 14 15 Full-Time Part-Time 8 85% SMI 0.50 0 0 0 0 0 0 0 0 1.00 50%FPL 6.795 9.155 11.515 13.875 16.235 18.595 20.955 23.315 25.675 28.035 30.395 32.755 35.115 37.475 39.835 1.80 0.90 6,796 9,156 11,516 13,876 16,236 18,596 20,956 23,316 25,676 28,036 30,396 32,756 35,116 37,476 39,836 75%FPL 10,193 42.053 45 593 49 133 59,753 13.733 20.813 24 353 27.893 31.433 34.973 38 513 52.673 56 213 2.60 1.30 10 194 13 734 17 274 24 354 27 894 31 434 34 974 38 514 42.054 45 594 49 134 52 674 56 214 59 754 20.814 13,589 18,309 23,029 27,749 32,469 37,189 41,909 46,629 51,349 56,069 60,789 65,509 70,229 74,949 79,669 3.40 1.70 FPL 13.590 18.310 23.030 27.750 32.470 37.190 41.910 46.630 51.350 56.070 60.790 65.510 70.230 74.950 79,670 65,417 15,855 21,362 26,869 32,376 37,883 43,390 48,896 54,403 59,910 70,924 76,431 81,937 87,444 92,951 4.40 2.20 15,856 21,363 26,870 32,377 37,884 43,391 48,897 54,404 59,911 65,418 70,925 76,432 81,938 87,445 92,952 24,415 55,883 74.764 18,121 30,708 37,002 43,295 49.589 62.176 68,470 81,057 87,351 93,645 99.938 106,232 5.20 2.60 99.939 106 233 18.122 24,416 30.709 37.003 43.296 49,590 55,884 62,177 68,471 74.765 81.058 87.352 93.646 85% SMI 150%FPL 27,465 34,545 41.625 55.785 62.865 69.945 84,105 91,185 98.265 105,345 112,425 119,505 6.00 3.00 20,386 27,466 34,546 41,626 48,706 55,786 62,866 69,946 77,026 84,106 91,186 98,266 105 346 112,426 119,506 21,177 28,532 35,888 43,243 50,598 57,953 65,308 72,664 80,019 87,374 94,729 102,084 116,795 124,150 7.00 3.50 21,178 28,533 35,889 43,244 50,599 57,954 65,309 72,665 80,020 87,375 94,730 109,440 116,796 124,151 85% SMI 21.970 29,600 37,230 44.861 52,491 60,121 67,752 75.382 83,012 90.643 98.273 105.903 113,534 121,164 128,795 4.00 8.00 21,971 29.601 37.231 44.862 52,492 60.122 67,753 75.383 83.013 90.644 105.904 113.535 121.165 128.796 85% SMI 22,762 30,667 38,573 46,478 54,384 62,290 70,195 78,101 86,006 93,912 109,723 117,628 125,534 133,439 9.00 4.50 22,763 30,668 38,574 46,479 54,385 62,291 70,196 78,102 86,007 93,913 101,818 109,724 117,629 125,535 133,440 23,554 31,735 39,916 48,096 56,277 64,458 72,638 80,819 89,000 97,181 113,542 121,723 129,903 105,361 138.084 9.80 4.90 23,555 31,736 39,917 48,097 56,278 64,459 72,639 80,820 89,001 97 182 105,362 113,543 121,724 129,904 138,085 85% SMI 99.238 24.346 32.802 41.258 49.714 58.170 66.626 75.082 83.538 91,994 108.905 100,449 117.361 125.817 134.273 142.729 10.60 5.30 24.347 32.803 41.259 49.715 58.171 66.627 75.083 83.539 91.995 100.450 108.906 117.362 125.818 134.274 142.730 185%FPL 33.874 42,606 68.802 86,266 94.998 103.730 112.462 121,194 129,926 138,658 147.390 11.40 5.70 77,535 94 999 25.143 33.875 42.607 51.339 60.071 68.803 86.267 103.731 112,463 121,195 129,927 138,659 147.391 26,161 35,247 44,333 53,419 62,505 71,591 80,677 89,763 98,849 107,935 117,021 126,107 135,193 144,279 153,365 6.10 12.20 26,162 35,248 44,334 53,420 62,506 71,592 80,678 89,764 98,850 107,936 117,022 126,108 135,194 144,280 153,366 200%FPL 36,620 46,060 55,500 64,940 74,380 83,820 102,700 112,140 121,580 131,020 140,460 149,900 159,340 27.180 13.00 6.50 93 261 27,181 36,621 46,061 55,501 64,941 74,381 83,821 102,701 112,141 121,581 131,021 140,461 149,901 159,341 85% SMI 29,219 39.367 49.515 59.663 69.811 79.959 90.107 100.255 110.403 120.551 130.699 140.847 150.995 161.143 171.291 13.80 6.90 29,220 39.368 49.516 59.664 69.812 79.960 90.108 100.256 110,404 120.552 130.700 140.848 150.996 171.292 161.144 85% SMI 31,257 42 113 52 969 63.825 74.68 85 537 96 393 107.249 118.105 128.961 139,817 150.673 161,529 172.385 183,241 85 538 14.60 7.30 74.68 96 394 107 250 118 106 128 962 139 818 150 674 161 530 172 386 183 242 85% SMI 46.863

Parents receiving hourly care pay up to the part time fee. Note: 10% Parent Fee was calculated using 260 days. Refer to 6M-4.400, F.A.C.

Income 85% State Median Income: Upper threshold for eligibility

Please answer the following questions:

(1) If there is a sibling discount what is the percentage? 50%

Povertly Level (FPL) effective Ju Jan. 12, 2022 IM 2021-03 State Median Income Estimates

Sliding Fee Scale for	Coalition
Effective date	

Florida Division of Early Learning SLIDING FEE SCHEDULE

DAILY FEE ----- Annual Gross Income - Number of persons in Family ------FPL as indicated Full-Time Part-Time unless exceeds 10 11 12 13 14 15 85% SMI 0.50 0 0 0 1.00 0 0 0 0 0 0 0 0 0 0 0 0 50%FPL 7,290 9,860 12,430 15,000 17,570 20,140 22,710 25,280 27,850 30,420 32,990 35,560 38,130 40,700 43,270 1.50 0.75 7,291 9,861 12,431 15.001 17.571 20.141 22,711 25,281 27,851 30.421 32,991 35,561 38.131 40.701 43,271 75%FPL 10,935 14,790 18,645 22,500 26,355 30,210 34,065 37,920 41,775 45,630 49,485 53,340 57,195 61,050 64,905 1.00 2.00 10,936 14,791 18,646 22,501 26,356 30,211 34,066 37,921 41,776 45,631 49,486 53,341 57,196 61,051 64,906 14,579 19,719 24,859 29,999 35,139 40,279 45,419 50,559 55,699 60,839 65,979 71,119 76,259 81,399 86,539 2.50 1.25 FPL 14.580 19,720 24.860 30.000 35.140 40.280 45,420 50.560 55.700 60.840 65.980 71.120 76.260 81,400 86.540 17.010 23.007 29.004 35.001 40.998 46,995 52,992 58.988 64.985 70.982 76.979 82,976 88.973 94.969 100.966 1.50 82,977 3.00 17.011 23.008 29.005 35.002 40.999 46,996 52,993 58,989 64,986 70.983 76,980 88,974 94.970 100 967 85% SMI 112,785 19,441 26,295 33,148 40,002 46,856 53,709 60,563 67,417 74,270 81,124 87,978 94,831 101,685 108,539 115,392 3.50 1.75 19,442 26,296 33,149 40,003 46,857 53,710 60,564 67,418 74,271 81,125 87,979 94,832 101,686 108,540 115,393 85% SMI 106,401 108.529 110.657 150%FPL 37,290 52,710 75.840 83.550 91,260 21.870 29,580 45,000 60.420 68.130 98.970 129,810 4.00 2.00 21,871 29,581 37,291 45,001 52,711 60,421 68,131 75,841 83,551 91,261 98,971 106,681 114,391 122,101 129,811 22.720 30.730 38.739 46.749 54.759 62.768 70.778 78.788 86.797 94.807 102.817 118.836 134.855 110.826 126,846 4.50 2.25 30.731 38,740 54.760 62,769 70,779 78.789 94.808 102 818 22.721 46,750 86,798 110,827 118,837 126.847 134,856 85% SMI 104,273 23,570 31,879 40,189 48,498 56,807 65,117 73,426 81,735 90,045 98,354 106,663 114,973 123,282 131,591 139,901 2.50 5.00 31.880 40,190 48,499 56,808 73,427 90.046 98.355 131,592 139,902 23 571 65.118 81.736 106.664 114.974 123.283 85% SMI 76,074 24 420 33.029 41,638 50 247 58.856 67,465 84,683 93 292 101 901 110,510 119,119 127,728 136,337 144.946 5.50 2.75 33.030 50.248 58.857 76,075 84.684 93.293 101.902 110.511 144.947 24 421 41.639 67,466 119.120 127.729 136.338 85% SMI 25,270 34,179 43,087 51,996 60,905 69,813 78,722 87,631 96,539 105,448 114,357 123,265 132,174 141,082 6.00 3.00 34.180 43,088 51,997 60.906 69,814 78,723 96,540 105.449 132,175 141,083 149.992 25.271 87.632 114,358 123,266 85% SMI 26,120 35,328 44,537 53,745 62,953 72,162 81,370 90,578 99,787 108,995 118,203 127,411 136,620 145,828 155,036 6.50 3.25 26,121 35,329 44,538 53,746 62,954 72,163 81,371 90,579 99,788 108,996 118,204 127,412 136,621 145,829 155,037 85% SMI 100,017 185%FPL 26,973 36 482 45,991 55 500 65,009 74.518 84.027 93.536 103,045 112,554 122,063 131,572 141,081 150,590 160.099 3.50 26,974 36,483 7.00 45,992 55,501 65,010 74,519 84,028 93,537 103,046 112,555 122,064 131,573 141,082 150,591 85% SMI

			28,067	37,961	47,856	57,750	67,645	77,539	87,434	97,328	107,223	117,117	127,012	136,906	146,801	156,695	166,590
7.50	3.75	85% SMI	28,068	37,962	47,857	57,751	67,646	77,540	87,435	97,329 97,889	107,224	117,118	127,013	136,907	146,802	156,696	166,591
		200%FPL	29,160	39,440	49,720	60,000	70,280	80,560	90,840	101,120	111,400	121,680	131,960	142,240	152,520	162,800	173,080
8.00	4.00	85% SMI	29,161	39,441	49,721	60,001	70,281	80,561	90,841 95,761	101,121	111,401	121,681	131,961	142,241	152,521	162,801	173,081
			31,347	42,398	53,449	64,500	75,551	86,602	97,653	108,704	119,755	130,806	141,857	152,908	163,959	175,010	186,061
8.50	4.25	85% SMI	31,348	42,399	53,450	64,501	75,552	86,603	97,654	108,705	119,756	130,807	141,858	152,909	163,960	175,011	186,062
			33,534	45,356	57,178	69,000	80,822	92,644	104,466	116,288	128,110	139,932	151,754	163,576	175,398	187,220	199,042
9.00	4.50	-	33,535	45,357	57,179	69,001	80,823	92,645	104,467	116,289	128,111	139,933	151,755	163,577	175,399	187,221	199,043
		85% SMI	36,885	48,235	59,584	70,934	82,283	93,633									

Parents receiving hourly care pay up to the part-time fee.

Note: 10% parent fee was calculated using 260 days. Refer to 6M-4.400, F.A.C.

Income 85% State Median Income: Upper threshold for eligibility

Please answer the following questions: (1) If there is a sibling discount, what is the percentage? 50%

(2) If any family pays more than 10% of its gross income for child care, complete and attach the justification form that explains how the fees will not limit parent access to services. N/A

2023 Povertly Level (FPL) effective January 19, 2023. LIHEAP IM 2022-04 State Median Income Estimates

Adjourn



Agenda Board of Directors Meeting April 11, 2023, 10:00 a.m.

>	Call to Order	Anna Weaver
>	Approval of Board Minutes (Action Item) • February 14, 2023	Ms. Weaver
>	Introduction of New Staff (Information Item) • Shannon Peterson, Director of Early Education Programs	Melissa Stuckey
>	 Nominating Committee Report (Action Item) Board Secretary Private For-Profit Child Care Provider Representative 	Ms. Weaver
>	Executive Committee Report (Information Item)CEO's Report	Ms. Weaver Ms. Stuckey
>	Finance Committee Report (Action Item) January and February 2022 Financials Proposed Parent Fee Scale for FY 23-24	John Walker Cindy Schundelmier Ron Geri
>	Gulf Breeze Lease Renewal (Action Item)	Ms. Schundelmier
>	DEL Draft Monitoring Report (Information Item)	Ms. Schundelmier
>	ARPA Grant Update (Information Item)	Ms. Schundelmier Mr. Geri
>	 Utilization Reports (Information Item) FY 2022-2023 School Readiness & Voluntary Pre-Kindergarten Summary Reports School Readiness Monthly Utilization Report 	Mr. Geri
>	Announcements/Public Discussion	Ms. Weaver
	A 10	

Ms. Weaver



Early Learning Coalition of Santa Rosa County Coalition Board Meeting February 14, 2022 10:00 AM

<u>Attendees</u>: Rachel Connell, Tarae Donaldson, Jane Davis, Angela Evans, Jennifer Hill Faron, Jenea Highfill, Christy Hutto, Patti Mcknight, Kim Patrick, Hannah Percell, Melissa Sidoti, Angela Strumeyer, John Walker, Anna Weaver, Rae Wertz; Guest: Richard Cassidy, Angela Harr, Bobbie Lewter; Staff: Ron Geri, Megan Saye, Cindy Schundelmier, Melissa Stuckey

Lead	Topic	Discussion
Chair	Call to Order	Anna Weaver called the Board Meeting to order at 10:00 a.m. A
Anna Weaver		quorum was established.
Anna Weaver	Approval of Minutes	Ms. Weaver presented the minutes from the December 13, 2022, Board Meeting.
		Jenea Highfill made a motion to approve the Board Minutes for the December 13, 2022 Board Meeting, seconded by Jane Davis. The motion carried unanimously.
Melissa Stuckey	Coalition's Intent to Enter into Sole-Source Contract with Teachstone	Melissa Stuckey presented the Description of Intended Single Source Purchase with Teachstone. She requested approval for Ms. Weaver to sign the contract after the required 3-day dispute period. The contract amount is \$137,747.01.
		Kim Patrick made a motion to approve signing the Sole-Source Contract with Teachstone, seconded by Angela Strumeyer. The motion carried unanimously.
Representatives of Moss, Krusick & Associates	Presentation of Audit	Richard Cassidy of Moss, Krusick & Associates presented the independent audit that was conducted in accordance with government auditing standards. Mr. Cassidy stated that the Coalition had no deficiencies, no weakness noted, no issues on internal controls, and no findings in compliance.
		John Walker made a motion to approve the audit conducted by Moss, Krusick & Associates, seconded by Jane Davis. The motion carried unanimously.
Representatives of Moss, Krusick & Associates	Presentation of 990	Angela Harr of Moss, Krusick & Associates presented the Coalition's 990 for the year beginning July 1, 2021 to June 30, 2022. Ms. Harr stated that there were no significant changes between this fiscal year and the previous year.
		Mr. Walker made a motion to approve the Coalition's 990 as presented, seconded by Jane Davis. The motion carried unanimously.
Anna Weaver	At-Large Board Member to Serve on Executive Committee	Requests were emailed to all board members seeking an at-large member to serve on the Executive Committee. Tarae Donaldson expressed her willingness to serve in that capacity.
		Mr. Walker made a motion to approve Tarae Donaldson as the atlarge Board Member to serve on the Executive Committee, seconded by Melissa Sidoti. The motion carried unanimously.
Anna Weaver	Selection of Nominating Committee	Anna Weaver asked for three volunteers to serve on the Nominating Committee scheduled to meet April 11, 2023, at 8:30 a.m. Hannah Percell, Angie Strumeyer, and Angela Evans volunteered.
		Rachel Connell made a motion to approve Hannah Percell, Angie

Early Learning Coalition of Santa Rosa County Coalition Board Meeting February 14, 2022 10:00 AM

		Strumeyer and Angela Evans to serve on the Nominating Committee, seconded by Kim Patrick. The motion carried unanimously.
Melissa Stuckey Anna Weaver	Executive Committee Report	Melissa Stuckey gave an update on staffing and said that the Coalition has made an offer of employment for the Director of Early Education position. The offer was accepted and is contingent on receipt of clear background screening results.
		Ms. Stuckey stated that the Coalition has contracted with Sharrell Ethridge, a retiree from the Santa Rosa County School District, to assist with the completion of pre-k CLASS assessments.
		Ms. Stuckey said that the Coalition is still conducting interviews for an Client Services Specialist and an Early Education Specialist, that Fiscal Analyst Lisa Mirro has retired after several years and that position has been filled by Barbora Valovic.
		Ms. Stuckey gave an update on state level changes, including the appointment of a new Chancellor of Early Learning, Cari Miller. Ms. Stuckey stated that before the new appointment, the Coalition had a virtual meeting with Chancellor Matt Mears in which goals, CLASS assessment progress, progress monitoring, and areas of Coalition focus were discussed.
		Ms. Stuckey informed the Board that Board Members will be receiving a customer satisfaction survey to rate the Coalition and providers will also be receiving a similar survey.
		Ms. Stuckey provided an update on training and other upcoming events including the AELC Training Camp in Daytona, Children's Week in Tallahassee, and Literacy Week around the state.
John Walker Cindy Schundelmier	Finance Committee Report	Cindy Schundelmier presented the financials for November and December 2022. Treasurer John Walker gave an overview of the Finance Committee meeting.
		The motion carried unanimously.
Ron Geri	ARPA Grant Update	Ron Geri stated that ARPA Phase 1 is slowing and that there are still a few providers who have not received all of their award money as of yet. Mr. Geri also stated that monitoring of ARPA providers who have received Phase 1 payments is ongoing to ensure compliance.
Ron Geri	Utilization Report	Mr. Geri presented the Utilization Reports for the FY 2022-2023 as an information item.
Anna Weaver	Public Discussion	There was none.
Anna Weaver	Adjournment	Ms. Weaver adjourned the meeting at 10:56 a.m.

AGREEMENT TO RENEW LEASE 3200 GULF BREEZE PARKWAY GULF BREEZE, FL 32563

The Lease Amendment between Paul G. & Susan J. Robinson Living Trust, LANDLORD and EARLY LEARNING COALITION of SANTA ROSA COUNTY, INC., TENANT, originally effective on June 1, 2020 is hereby RENEWED.

ARTICLE I TERM

The term of this lease shall be hereby modified. Wherein, the Tenant will agree to a modified Lease for the space at 3200 Gulf Breeze Parkway. The term of this lease will be modified as follows. Term will commence on June 1, 2023 and end on May 31, 2025.

ARTICLE II RENT

The new rent for the renewal term shall be One Thousand Eight Hundred Fifty-Five dollars (\$1,855.90) dollars and Ninety cents per month, plus applicable Sales tax of 6.5%. Total adjusted rental including sales tax shall be \$1,976.53 per month.

ARTICLE XIII OPTION TO RENEW

If Tenant is not then in default, Tenant shall have the option to renew this lease for an additional term, herein called the renewal term, of two (2) years, commencing on June 1, 2025 and ending on May 31, 2027. Tenant shall exercise such option by written notice to Landlord given by certified mail, return receipt requested or by hand delivery, at least sixty (60) days prior to the expiration of the primary term. Such renewal shall be governed by the terms and conditions of this lease with a negotiable rent increase for the renewal period.

All other terms of the original Lease of June 1, 2020 shall remain in force. By signing below, both parties agree to these terms.

LANDLORD PAUL G. ROBINSON, TRUSTEE Paul G. & Susan J. Robinson Living Trust By: Title:	Date: 1911 5, 2023
TENANT EARLY LEARNING COALITION OF SANTA ROSA COUNTY, Inc.	
By:	Date:
Title:	

Independent Accountants' Report on Financial Compliance Advisory Services

Early Learning Coalition of Santa Rosa County, Inc. (ELC 02)

2022-23 Financial Monitoring Report Period Reviewed: August 1, 2021 – October 31, 2022

Independent Accountants' Report on Financial Compliance Advisory Services

Early Learning Coalition of Santa Rosa County, Inc. (ELC 02) 2022-23 Financial Monitoring Report

Period Reviewed: August 1, 2021 – October 31, 2022

Contents

Cons	ulting Report	1
I. E	Executive Summary	3
1.0	Findings	3
2.0	Observations	5
II. S	Schedule of Findings	6
	e de la companya de	
1.0	Preventive / corrective action plan (PCAP) implementation	6
2.0	Financial management systems	6
3.0	Internal control environment	6
4.0	Cash management	7
5.0	DEL statewide information system reporting and reconciliation - N/A	
6.0	Prepaid program items	
7.0	Cost allocation and disbursement testing	7
8.0	Travel	
9.0		
	Purchasing	
10.0		
11.0	Subrecipient monitoring	8
III. S	Schedule of Observations	9
1.0	Observations from 2022-23 onsite visit	9
2.0	Items for DEL follow-up	



February 9, 2023

State of Florida Department of Education Division of Early Learning Tallahassee, Florida

We have performed specific financial compliance consulting services as described in the Florida Department of Education Division of Early Learning's 2022-23 Onsite Financial Monitoring Tool for the Early Learning Coalition of Santa Rosa County, Inc. (the ELC or ELC 02). These services were contracted by the Office of Early Learning (DEL) to comply with its oversight and monitoring responsibilities as outlined in applicable federal regulations and state statutes:

- 45 Code of Federal Regulations (CFR) § 75.342(a), USDHHS, Monitoring and reporting program performance,
- 2 CFR § 200.329(a), Monitoring and reporting program performance,
- 2 CFR § 200.332(d), Requirements for pass-through entities, and
- Chapter 1002.82(2)(s), Florida Statutes (F.S.), Dept. of Education; powers and duties.

These advisory services were conducted in accordance with the attestation standards established by the American Institute of Certified Public Accountants. DEL is solely responsible for the sufficiency of the procedures performed. Consequently, we make no representation regarding the sufficiency of the procedures performed, either for the purpose for which this report has been requested or for any other purpose.

On February 6, 2023 through February 9, 2023, we visited the Early Learning Coalition of Santa Rosa County, Inc. (ELC 02) and performed financial compliance consulting services as summarized in DEL's 2022-23 Onsite Financial Monitoring Tool for the period August 1, 2021, through October 31, 2022. Detailed descriptions of the procedures performed and our related findings begin on page 6 of this report.

These consulting procedures were not designed to express an opinion on the business, operational, and internal control risks associated with the ELC's compliance with the previously described financial management standards as outlined in applicable Office of Management and Budget Uniform Grant Guidance, Code of Federal Regulations, or other state and federal requirements. Accordingly, we do not express such an opinion. Additionally, because of inherent limitations of internal control systems, the procedures performed should not be relied upon to prevent or detect errors or fraud associated with grant related revenues or expenditures. Had we performed additional procedures, other matters might have come to our attention that would have been reported to DEL.



This report is intended solely for the information and use of DEL and DEL's management and is not intended to be and should not be used by anyone other than these specified parties.

Thomas Howell Ferguson P.A. Tallahassee, Florida



2022-23 Financial Monitoring Report Period Reviewed: August 1, 2021 – October 31, 2022

Executive Summary

I. Executive Summary

1.0 Findings

We performed financial monitoring procedures based on the testing procedures included in DEL's 2022-23 Onsite Financial Monitoring Tool, which is available on DEL's SharePoint Coalition Zone. Contact your SharePoint manager for access to the tools via your local SharePoint website.

Our procedures were performed using firm and professional standards. A summary of the testing categories, or Objectives used during this engagement and the related monitoring results are summarized here.

Early Learning Coalition of Santa Rosa County, Inc. (ELC 02)										
2022-23 Monitoring Results										
Objectives (1)	Prior Period Period Findings ⁽²⁾ Findings									
1.0 – Preventive /corrective action plan (PCAP) Implementation	-	-								
2.0 – Financial management systems	-	-								
3.0 – Internal control environment	-	-								
4.0 – Cash management	-	-								
5.0 – DEL's statewide information system ¹	N/A	N/A								
6.0 – Prepaid program items	-	-								
7.0 – Cost allocation and disbursement testing	-	-								
8.0 – Travel	-	-								
9.0 – Purchasing	-	-								
10.0 – Contracting	-	-								
11.0 – Subrecipient monitoring	-	-								
TOTAL	-	-								

⁽¹⁾ Objective 5.0 – For 2022-23, testing of this objective is not included in the scoped onsite financial monitoring tasks. This objective shown for disclosure purposes only.

⁽²⁾ Refer to the ELC's 2021-22 fiscal monitoring report for detailed disclosures of all noted prior period findings.

2022-23 Financial Monitoring Report Period Reviewed: August 1, 2021 – October 31, 2022

Executive Summary

Included in the table below is a summary of the results from our review of prior period findings. New findings may occur in the current period if prior period findings, which should have been corrected, remain unresolved.

Early Learning Coalition of Santa Rosa County, Inc. (ELC 02)									
Status of Prior Period Findings									
Finding	Resolved	Partially Resolved	Unresolved	New Finding					
No prior period findings									

These financial monitoring procedures apply to both the School Readiness (SR) and Voluntary Prekindergarten (VPK) programs. Chapter 1002, F.S. does not provide specific financial monitoring steps for the federally-funded School Readiness program or the state-funded VPK program. The minimum federal standards have been applied to both programs.

The attached Schedule of Findings contains detailed information about current period and prior period findings. Your ELC must submit a preventive/corrective action plan (PCAP) response to DEL within 30 days of receiving this report, if there are current period findings. Contact DEL staff with any questions about the PCAP process.

2022-23 Financial Monitoring Report Period Reviewed: August 1, 2021 – October 31, 2022

Executive Summary

2.0 Observations

Other matters or circumstances may have been noted by us as we completed the indicated monitoring tasks. Detailed information about these observations is provided in the *Schedule of Observations* and is summarized here.

The monitoring team noted no observations in the current period.

Items for DEL follow-up

The monitoring team noted no items for follow-up in the current period.

This monitoring report is intended solely for the information and use of DEL and DEL's management and is not intended to be and must not be used by anyone other than these specified parties.

2022-23 Financial Monitoring Report *Period Reviewed: August 1, 2021 – October 31, 2022*

Schedule of Findings

II. Schedule of Findings

We performed financial monitoring procedures based on the Testing Procedures included in DEL's SharePoint Coalition Zone. Contact your SharePoint manager for access to the tools via your local SharePoint website.

The monitoring procedures performed included tests of details of transactions, file inspections and interviews with the ELC's personnel (1) to determine the status of recommendations from the prior period monitoring visit(s) and (2) to adequately support the current period findings and recommendations. Detailed information for these items is disclosed in the following sections of this report.

1.0 – Preventive/corrective action plan (PCAP) implementation

The current period monitoring procedures were performed to determine if the ELC implemented the required preventive and corrective actions as described in the accepted PCAP from the most recently closed grant program year.

No findings noted in the prior period.

No findings noted in the current period.

2.0 – Financial management systems

The current period monitoring procedures were performed to gain an understanding of the ELC's financial and operational environments through review of policies and procedures, observation of processes, document inspection and interviews of ELC personnel.

No findings noted in the current period.

3.0 - Internal control environment

The current period monitoring procedures were performed to gain an understanding of the ELC's internal control environment through testing of key internal controls and observation of ELC's operations to ensure compliance with Federal laws, regulations and grant program compliance requirements.

No findings noted in the current period.

2022-23 Financial Monitoring Report *Period Reviewed: August 1, 2021 – October 31, 2022*

Schedule of Findings

4.0 – Cash management

The current period monitoring procedures were performed to determine if sampled documentation demonstrated appropriate and sufficient cash management procedures are in place and being followed. The processes examined include cash management procedures related to sources of other non-grant revenues.

No findings noted in the current period.

5.0 – DEL's statewide information system reporting and reconciliation – N/A for 2022-23

6.0 – Prepaid program items

The current period monitoring procedures were performed to identify any prepaid program activity for this ELC. If such activity was found, monitoring procedures were applied to determine if all prepaid program items were appropriately safeguarded, managed, tracked and reported.

Based on results obtained from inquiries made to and an inspection of data items provided by ELC personnel, the monitors noted no current year prepaid program item activity.

7.0 – Cost allocation and disbursement testing

The current period monitoring procedures were performed to determine if sampled disbursements were appropriately incurred and posted within the ELC's financial records. Sampled items were tested to ensure the activity is allowable, has appropriate approval (including pre-approval from DEL if needed), and meets the period of availability requirements for the grant monies used to fund disbursements. Sampled items are also tested to verify appropriate allocation in accordance with applicable cost principles, grant program compliance requirements and guidance issued by DEL.

No findings noted in the current period.

8.0 – Travel

The current period monitoring procedures were performed to determine if the ELC's sampled travel-related expenditures are paid in accordance with applicable federal/state laws and rules, and ELC-established policies.

No findings noted in the current period.

2022-23 Financial Monitoring Report *Period Reviewed: August 1, 2021 – October 31, 2022*

Schedule of Findings

9.0 – Purchasing

The current period monitoring procedures were performed to determine if the sampled procurement transactions comply with the appropriate federal or state procurement laws, as well as the ELC's procurement policies.

No findings noted in the current period.

10.0 – Contracting

The current period monitoring procedures were performed to determine if the sampled contract transactions demonstrate the ELC's contracting processes comply with federal and state requirements, as well as the ELC's own contracting policies.

No findings noted in the current period.

11.0 – Subrecipient monitoring

The current period monitoring procedures were performed to identify any subrecipient activity for this ELC. If such activity was found, monitoring procedures were applied to determine if the ELC's disclosure requirements and subrecipient monitoring activities comply with federal grant program requirements, state laws and the ELC's own policies and procedures.

Based on results obtained from inquiries made to and an inspection of data items provided by ELC personnel, the monitors noted no current year subrecipient activity.

2022-23 Financial Monitoring Report Period Reviewed: August 1, 2021 – October 31, 2022

Schedule of Observations

III. Schedule of Observations

1.0 Observations from 2022-23 onsite visit

The monitoring team noted no observations in the current period.

2.0 Items for DEL follow-up

The monitoring team noted no items for DEL follow-up in the current period.

Early Learning Coalition of Santa Rosa County

Summary Report by Funder FY 2022 - 2023

School Readiness Summary									
Report	Children	Slot							
Month	Served	Costs							
Jul-2022	699	\$320,756.47							
Aug-2022	769	\$304,924.42							
Sep-2022	708	\$307,253.22							
Oct-2022	726	\$295,184.51							
Nov-2022	660	\$296,317.24							
Dec-2022	665	\$293,656.05							
Jan-2023	703	\$301,237.15							
Feb-2023	658	\$272,507.59							
Mar-2023									
Apr-2023									
May-2023									
Jun-2023									
YTD Total: \$2,391,836.65									

VPK Summary								
Report	Children	Slot						
Month	Served	Costs						
Jul-2022	10	7,584						
Aug-2022	968	249,425						
Sep-2022	1,023	384,717						
Oct-2022	1,025	384,144						
Nov-2022	1,028	301,657						
Dec-2022	1,024	220,078						
Jan-2023	1,035	356,106						
Feb-2023	1,024	353,109						
Mar-2023								
Apr-2023								
May-2023								
Jun-2023								
YTD Total:		\$2,256,820.80						

SANTA ROSA COUNTY MONTHLY UTILIZATION BUDGETED PROJECTION SCHOOL READINESS CHILD CARE DOLLARS FY 2022-2023

DAILY RATE:	: \$15,660.66							Slot Budget	\$4,087,432.00	(78% of NOA plus match - Reg Fees included already in NOA)				
	M-F	Actual	Projected	Actual	Max	Percent of	% of days	BUDGETED	Actual Slot Payment	Projected		Cost per day	Monthly	Actual
Month	days	Children	Children	Days	Days	Max Days	2 yr Avg	Slot COST	for	Slot	Actual	2 Yr Avg	Spending	Monthly
		Paid		Paid	Possible	Paid	2020-2022	Divided by 12	Utilization	Payments	cost per day	2020-2022	Rate	SURPLUS/(DEFICIT)
JULY	21	699	983	12,496	14,679	85.13%	89.96%	\$340,619.33	\$320,756.47	\$0.00	\$25.67	\$20.63	94.17%	\$19,862.86
AUGUST	23	769	999	12,802	17,687	72.38%	78.46%	\$340,619.33	\$304,924.42	\$0.00	\$23.82	\$19.13	89.52%	\$35,694.91
SEPTEMBER	22	708	1010	13,562	15,576	87.07%	88.16%	\$340,619.33	\$307,253.22	\$0.00	\$22.66	\$17.59	90.20%	\$33,366.11
OCTOBER	21	726	930	12,866	15,246	84.39%	89.90%	\$340,619.33	\$295,184.51	\$0.00	\$22.94	\$17.52	86.66%	\$45,434.82
NOVEMBER	22	660	964	12,872	14,520	88.65%	77.59%	\$340,619.33	\$296,317.24	\$0.00	\$23.02	\$17.94	86.99%	\$44,302.09
DECEMBER	22	665	818	12,372	14,630	84.57%	87.87%	\$340,619.33	\$293,656.05	\$0.00	\$23.74	\$18.74	86.21%	\$46,963.28
JANUARY	22	703	862	13,109	15,466	84.76%	87.55%	\$340,619.33	\$301,237.15	\$0.00	\$22.98	\$17.69	88.44%	\$39,382.18
FEBRUARY	20	658	991	12,012	13,160	91.28%	81.04%	\$340,619.33	\$272,507.59	\$0.00	\$22.69	\$18.75	80.00%	\$68,111.74
MARCH	23		714		16,422	0.00%	84.27%	\$340,619.33	\$0.00	\$272,549.95	\$0.00	\$19.69	80.02%	\$0.00
APRIL	20		714		14,280	0.00%	85.04%	\$340,619.33	\$0.00	\$242,631.37	\$0.00	\$19.98	71.23%	\$0.00
MAY	23		714		16,422	0.00%	79.29%	\$340,619.33	\$0.00	\$263,007.69	\$0.00	\$20.20	77.21%	\$0.00
JUNE	22		714		15,708	0.00%	72.44%	\$340,619.33	\$0.00	\$250,847.30	\$0.00	\$22.05	73.64%	\$0.00
Totals	261							\$4,087,432.00	\$2,391,836.65	\$1,029,036.31				\$333,118.02

83.93%

Actual \$ Remaining

\$1,695,595.35 Projected surplus/(deficit): \$656,871.54